



Mosaic Plus


Multi-functional. Versatile. Contemporary. Dynamic.

The Mosaic Plus modular range ticks many boxes. Individual components can be utilised to suit specific spaces and form a vast array of innovative and inventive configurations.

Features

- CMHR foam
- Hardwood frame
- Chrome leg







MOSAIC PLUS MP2-FB / MP1-BLA / MP1-BRA / MP2-FBRA / MPCU

MOSAIC PLUS MP2-LARA / WIRELESS ARMREST CHARGER

MOSAIC PLUS



MP1

Single seat







MPCU

90° corner linking bench







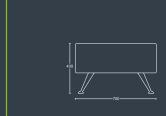
MP1-B

Single seat bench with back and chrome legs.

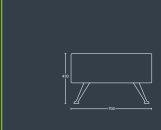
DIMENSIONS 700mm

DEPTH 700mm 440mm

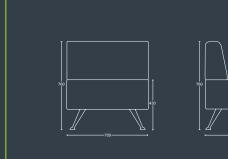
760mm

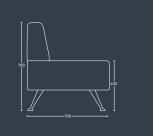












MOSAIC PLUS



MP1-BLA/ MP1-BRA

Single seat

| DIMEN | NSIONS |
|-------|--------|
| IDTH | 850m |

DEPTH 700mm SEAT HEIGHT 440mm

760mm



MP1-LARA

Single seat armchair with chrome legs.

DIMENSIONS WIDTH 1000mm DEPTH 700mm

440mm

760mm



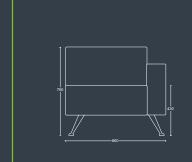
MP2

Double seat bench with

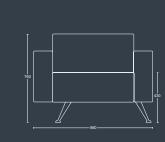


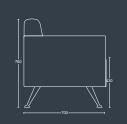
OVERALL


440mm













MOSAIC PLUS MP2-LARA MP2-FB DIMENSIONS MP2-FBLA/ DIMENSIONS DIMENSIONS MP2-FBRA 1200mm 1350mm 1500mm Double seat Double seat Double seat bench with back DEPTH 700mm DEPTH 700mm armchair with DEPTH 700mm and chrome legs. bench with back, chrome legs. SEAT HEIGHT SEAT HEIGHT SEAT HEIGHT left or right arm and chrome legs. 440mm 440mm 440mm OVERALL HEIGHT OVERALL HEIGHT 760mm 760mm 760mm





Email: sales@pulse-design.co.uk www.pulse-design.co.uk

