

www.nautilusdesigns.co.uk

FURNITURE**2023**











www.rbuk.co.uk



Contents

Welcome About Us, Services, Symbols Explained	4-5
Mesh Seating	6-35
Managers Seating	36-57
Task/Operator Seating	58-66
Accessories for Seating	67
Visitor/Boardroom Seating	68-77
Industrial/Conference Seating	78-85
Reception Seating	86-93
Custom Upholstery Fabric Swatches	94-95
Commercial Desking	96-99
Versa Tables	100-101
Home Office Collection	102-107
Contract Collection	108-127
Shelving & Storage Solutions	1a-24a
Shopfittings Solutions	25a-26a

Legal Disclaimer All information including prices are correct at time of publishing. It may be necessary to change prices either up or down, from time to time. Any price changes will be confirmed to you at the time of ordering. Every reasonable care has been taken to ensure that descriptions and colour matching are accurate. However, all measurements quoted are approximate and the reproduction of colours is as accurate as photographic and publishing processes will allow. If a product is recalled for any reason, you will be contacted. Please refer to our website for full terms & conditions of sale - www.nautilusdesigns.co.uk/terms-conditions/




































DESKING, CONTRACT





Company Profile

Nautilus Designs evolved from the company Eliza Tinsley Ltd, a brand established in 1851. We draw nearly two centuries of knowledge and experience to create a new, vibrant and innovative outfit with an aim to bring quality products at competitive prices whilst continuously addressing the needs of an ever-changing marketplace.

Our Company Today

We are a leading distributor of office furniture, storage and shelving. The company has a worldwide manufacturing network and two U.K. based warehouses with over 250,000sq.ft. of space. There are many business and product developments on the horizon, as well as the new branding implementation, which encompasses a focus on every area across the business.

We pride ourselves on providing excellent customer service and a wide range of quality products, coupled with the ability to source new designs or products to meet our customers' requirements. We have a highly experienced and enthusiastic team, all striving to provide the best possible service.

Please sign up to our newsletter via our website for up-to-date developments as they happen, along with special offers and promotions.



FREE TRACKED UK DELIVERY - ALL SEATING. **DESKING - FREE DELIVERY ON ORDERS OVER £300 CONTRACT FURNITURE, PLEASE SEE P108**

U.K. MAINLAND ONLY • ALL DESKING ORDERS UNDER VALUE OF £300 INCUR A £30 DELIVERY CHARGE DELIVERY OUTSIDE MAINLAND U.K. - P.O.A



PRE-BUILT SERVICE - £35 PER UNIT

ALL OF OUR PRODUCTS ARE DELIVERED AS SELF-ASSEMBLY UNITS. NAUTILUS DESIGNS LTD OFFER A BUILD SERVICE ON SEATING ONLY AND PRICE IS BASED ON QUANTITY AND LOCATION OF FINAL DELIVERY.

1-10 CHAIRS ARE PRICED AT £35.00 PER CHAIR DIRECT FROM OUR WAREHOUSE ON A 5 WORKING DAY LEADTIME. 10+ CHAIRS ARE PRICED ON APPLICATION AND WILL BE DELIVERED VIA OUR ASSEMBLY AND DELIVERY PROVIDERS.



DELIVERY & BUILD/WHITE GLOVE SERVICE (DABS)

OVER 10 UNITS (P.O.A) DISCOUNTS APPLY TO BULK ORDERS - PLEASE CONTACT US ON: 0121 502 7460 or sales@nautilusdesigns.co.uk



NO MINIMUM ORDER VALUE

EXCLUDING DESKING & CONTRACT FURNITURE



BULK DISCOUNTS AVAILABLE

PLEASE CONTACT US ON: 0121 502 7460 or sales@nautilusdesigns.co.uk



70% OFF RRP

ALL CHAIR SAMPLES

PLEASE NOTE THAT FOR ALL RETURNS OF GOODS THAT ARE NOT DAMAGED OR FAULTY, A RESTOCKING FEE OF £25 IS APPLICABLE. ALL PRODUCTS MUST BE DISASSEMBLED, REPACKAGED IN THE ORIGINAL PACKAGING AND RETURNED IN A SALEABLE CONDITION. FOR PRODUCTS WITHIN THE RECEPTION/BREAKOUT COLLECTION, THE RESTOCKING FEE IS P.O.A. FOR PRODUCTS WITHIN THE CONTRACT COLLECTION, PLEASE SEE PAGE 108 FOR SPECIFIC DETAILS.

PLEASE CONTACT US ON 0121 502 7460 or email sales@nautilusdesigns.co.uk for further information

Seating Symbols Explained



SEAT HEIGHT

Allows the user to adjust the seat height for maximum support and comfort



ADJUSTABLE BACK HEIGHT

Adjusts and locks the back only in various heights up and down for additional back and



ADJUSTABLE BACK RAKE

Adjusts the back only for support as Can be locked at a desired position



ADJUSTABLE BACK TILT

Adjusts the back only for support Can be locked at a desired angle



KNEE TILT

the pivot under the chair reclines back from

nous and traditional but



Adjusts to create a larger seat area and additional support at the back of the kr



WEIGHT TENSION CONTROL

The tilt allows the whole chair to recline on a pivot under the seat. The resistance can be adjusted according to the user's body weight



SYNCHRONOUS

Adjusts the angle of both the back and seat independently of each other



TRADITIONAL TILT

adjustable for individual body weight (tension control) - can be locked in the upright position



SEAT & BACK TILT



CASUAL USE 0-3 HOURS USAGE

Can be used for up to 3 hours per day, ideal for reception/meetings and banqueting use



MODERATE USE 3-5 HOURS USAGE

Can be used for up to 5 hours per day, ideal for light home/office use





5-8 HOURS USAGE Can be used for up to 8 hours per day, ideal for normal office requirements



24 HOURS USAGE



GENUINE LEATHER

WEIGHT LOAD CAPACITY



UINEL LEATHI

LEATHER FACED

Leather upholstery on points of use, contact or where you touch the product i.e the seat area and the front of the backrest



BONDED LEATHER Made with genuine leather, leather fibre and combined with bonding material offering a consistent material free from defects

LOW BACK



BACK HEIGHT

The back height of each chair is determined by the measurement between the top of the seat and the top of the backrest i.e the part of the backrest which is in contact with the user's back as indicated by measurement indicated with the dashed line in the diagram to the left. Low, medium and high back descriptions are determined by the size ranges as detailed to the solid.

MEDIUM BACK

MESH COLLECTION FREE 48HR DELIVERY (U.K. MAINLAND) • NO MINIMUM ORDER ORDERS OUTSIDE U.K. MAINLAND - P.O.A















• Durable medium height nylon backrest is hard-wearing and flexible to offer support to

• Stylish folding padded arms

• Black base with hooded castors

SEAT WIDTH	610
SEAT DEPTH	690
SEAT HEIGHT	450-530
BACK WIDTH	500
BACK HEIGHT	680







BLACK/BLUE BCM/K540/BK-BL







Calypso

£147.00RRP















BCM/F1204/GN

Medium Mesh Back Task Operator Armchair with Chrome Base

- Mid back posture contoured AIRFLOW mesh detailed backrest
- Upholstered black fabric seat with waterfall front
- Fixed stylish heavy duty arms



① SEAT WIDTH	mm 460
② SEAT DEPTH	470
3 SEAT HEIGHT	440-520
4 BACK WIDTH	450
⑤ BACK HEIGHT	390













RASPBERRY BCM/F1204/RB



BCM/F1204/BK

£147.00RRP







Medium Back Mesh Chair with Contoured Back and **Upholstered Black Fabric Seat with Waterfall Front**

- Posture contoured AIRFLOW fabric mesh detailed
- Fixed stylish heavy duty arms
- Seat height adjustment











Alpha

£198.00RRP













 Stylish contoured black nylon detailed AIRFLOW mesh backrest with lumbar support

Height adjustable headrest

• Stylish adjustable T-section arms

SEAT WIDTH	510
SEAT DEPTH	490
SEAT HEIGHT	450-530
BACK WIDTH	475
BACK HEIGHT	575









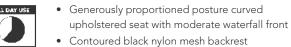


	mm
① SEAT WIDTH	480
② SEAT DEPTH	500
③ SEAT HEIGHT 4	50-530
4 BACK WIDTH	470
S BACK HEIGHT	490

Ranger

£208.00RRP

Mesh Back Task Operator Armchair with Chrome Base
















Lattice

£224.00RRP

Mesh Back Operator Armchair with Fluted Black Nylon Base

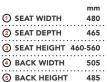


- Posture curved back with detailed moulding and silver inlay
- AIRFLOW fabric on seat















Spyro

£239.00RRP

Designer Mesh Armchair with White Frame and **Detailed Back Panelling**



Tension control

SEAT WIDTH

• Integrated armrests

SEAT HEIGHT 465-565
BACK WIDTH 485
BACK HEIGHT 465

• Available in three stunning colours

500







PURPLE BCM/K488/WH-PL









Oyster





Folding Mesh Chair with Upholstered Folding Arms, White Shell and White Nylon Base

- Tension control
- Folding back
- Upholstered padded arms
- Fixed lumbar support

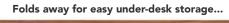
	mm
① SEAT WIDTH	480
② SEAT DEPTH	480
③ SEAT HEIGHT	470-570
4 BACK WIDTH	450
S BACK HEIGHT	530
FOLDED HEIGHT	680-780













Ultra

£242.00RRP











Medium Back Sturdy & Flexible Designer **Armchair with Chrome Base - Black**

• Durable medium height nylon backrest is hard-wearing and flexible to offer support to user's back

• Stylis	sh fixed T shaped arms sh chrome base with hooded castors	
SEAT WI SEAT DE SEAT HE BACK W BACK H	EPTH 470 EIGHT 440-520 VIDTH 480	
I h	BLACK BCP/F590/BK	
J		



Graphite

£242.00RRP











Designer Medium Back Task Chair with Folding Arms and Stylish Back Panelling

- Posture curved medium height mesh backrest with stylish back panelling
- Folding arms
- Stylish nylon base with silver detailing

	mm	
① SEAT WIDTH	510	
② SEAT DEPTH	500	Г
3 SEAT HEIGHT	450-550	(5)
4 BACK WIDTH	475	L
S BACK HEIGHT	515	













Ascot

£213.00RRP



Slim High Back Designer Mesh Armchair

- Breathable mesh back with integral headrest
- Moulded backrest to give maximum support



(2)	4
5	
6	6

	mm
SEAT WIDTH	510
② SEAT DEPTH	510
3 SEAT HEIGHT 44	10-540
BACK WIDTH	500
S BACK HEIGHT	710











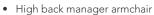




Jupiter



Mesh Back Managers Armchair with **Adjustable Lumbar Support**





- Generously proportioned posture curved





	mm
SEAT WIDTH	520
SEAT DEPTH	500
SEAT HEIGHT	420-520
BACK WIDTH	480
BACK HEIGHT	670





Nexus

£221.00RRP





Medium Back Designer Mesh Operator Chair

- Sculptured lumbar and spine support
- Gas height adjustment
- Back tilt adjustment (lockable) and back height adjustment

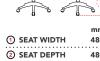












480 3 SEAT HEIGHT 475-575 4 BACK WIDTH 445









RED BCM/K512/RD

BLUE BCM/K512/BL



Nexus

£304.00RRP





BLACK BCM/K512/BK/ADT

BLACK BCM/K512/BK



RED BCM/K512/RD/ADT



BLUE BCM/K512/BL/ADT

Crusader

£250.00RRP





Luna

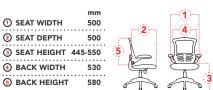
GREY & WHITE

BCM/L1302/WH-GY

£265.00RRP

Designer Mesh Chair with Folding Arms

- Folding Arms
- AIRFLOW mesh seat
- Available in 11 stunning colours

























ORANGE

BCM/L1302/OG







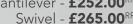








Luna - Two Tone Cantilever - £252.00 RRP Swivel - £265.00 RRP





Designer Two Tone Mesh Chair with Folding Arms



GREEN/BLACK BCM/T1302/GN

- AIRFLOW mesh seat
- Available in 4 stunning colour combinations
- Complementing cantilever version also available;













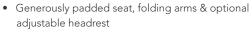
Resolute

£310.00RRP

High Back Mesh Chair with High Weight Capacity, Deep Moulded Seat Foam, Folding Arms and Optional Headrest - Black























BLACK BCM/L1305/BK



Mercury 2

£294.00RRP

Executive Mesh Chair with AIRFLOW Fabric on the Seat









- Waterfall seat front for comfort
- Folding arms
- Fully reclining tilt mechanism with tension control, adjustable for individual body weight and lockable in an upright position















Newton

Mesh High Back Executive Armchair with Integral Headrest









- Generously proportioned posture curved upholstered seat with waterfall front and contoured black nylon detailed mesh backrest
- Synchronous mechanism for simultaneous adjustment of seat and backrest
- Complete with stylish adjustable T-section padded arms



£411.00RRP







SEAT WIDTH

SEAT DEPTH

BACK WIDTH BACK HEIGHT

SEAT HEIGHT 480-560

510

Polaris

£427.00RRP

Mesh High Back Executive Armchair with Adjustable Headrest and Chrome Base



• Generously proportioned posture curved upholstered seat with waterfall front and contoured black nylon detailed mesh backrest with integrated



Complete with stylish adjustable T-section arms

Detailed rear back shell with chrome effect infill for added style









RED BCM/K113/RD

Hermes

BLUE BCM/K113/BL

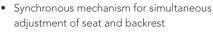
£448.00RRP

Mesh High Back Task Operator Armchair with Adjustable Headrest & Chrome Base





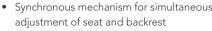
























Ergo

£459.00RRP

Luxury Mesh Back Executive Chair



- Breathable seat pad
- Multi-adjustable lumbar function
- Soft padded height adjustable armrests
- Multi-adjustable headrest
- Certified to BS EN 5459 Level 2
- 24 Hour Certified



















Ergo

£459.00RRP

Luxury Mesh Back Executive Chair



- Breathable seat pad
- Multi-adjustable lumbar function
- Soft padded height adjustable armrests
- Multi-adjustable headrest
- Certified to BS EN 5459 Level 2

• 24 Hour Certified





(1) SEAT WIDTH 530 (2) SEAT DEPTH 500 (3) SEAT HEIGHT 460-540 (4) BACK WIDTH 530 (5) BACK HEIGHT 850 (INC. HEADREST)











Ergo - Two Tone

FROM £459.00RRP

Luxury Mesh Back Executive Chair



- Breathable seat pad
- Multi-adjustable lumbar function
- Soft padded height adjustable armrests
- Multi-adjustable headrest
- Certified to BS EN 5459 Level 2
- 24 Hour Certified
- Available in Camira Phoenix, Advantage & Xtreme seat upholstery options (See page 94 for details)









1 SEAT WIDTH ② SEAT DEPTH ③ SEAT HEIGHT 460-540

4 BACK WIDTH 530

(5) BACK HEIGHT 850





Freedom

£486.00RRP

£486.00RRP

Adjustable Headrest

Liberty

Mesh High Back Executive Armchair with Coat Hanger





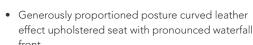












- Stylish contoured black nylon detailed mesh back with adjustable lumbar support
- Complete with stylish adjustable T-section padded



BLACK 80HBSY/AHR

SEAT WIDTH

SEAT DEPTH

BACK WIDTH

BACK HEIGHT

Mesh High Back Executive Armchair with

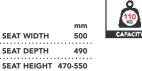












500

625

TE	

Aztec

£881.00RRP

Mesh Back Designer Chair with Adjustable Headrest



- Wire controlled mechanism
- Height adjustable multi position T-section armrests
- Heavy duty gas lift 25 Stone (154kgs)

BLACK 80HBSY/ACH

505

735

SEAT WIDTH

SEAT DEPTH

BACK WIDTH

BACK HEIGHT

SEAT HEIGHT 445-525





















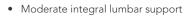


Delph

£132.00RRP

Medium Back Leather Faced Executive Armchair ALL DAY USE with Decorative Stitching Detail





- Heavy duty fixed arms
- Conforms to BS EN 1335 level 3



	mm
SEAT WIDTH	430
SEAT DEPTH	440
SEAT HEIGHT	420-520
BACK WIDTH	430
BACK HEIGHT	500













Orion

High Back Bonded Leather Managers Chair with Integrated Lumbar Support



- Stylish stitching detail
- Heavy duty fixed arms

① SEAT WIDTH ② SEAT DEPTH

• Certified to BS EN 1335 Level 3



TENSION	③ SEAT HEIGHT 4	30-530
A .	BACK WIDTH	470
21	S BACK HEIGHT	530
I		
TRADITIONAL	(2)-	
WEIGHT	5	



















Greenwich

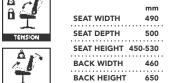
£212.00RRP

High Back Executive Armchair with Silver Detailed Black Nylon Base





- Satin silver finish to both arms and base
- Designer arms with padding for extra comfort









CREAM BCP/T101/CM







Wellington

£228.00RRP









- Generously proportioned backrest and seat
- Stylish padded arms for extra comfort with silver inlay

	mm
SEAT WIDTH	530
SEAT DEPTH	495
SEAT HEIGHT	450-540
BACK WIDTH	510
BACK HEIGHT	720









Swithland

£228.00RRP



High Back Leather Faced Executive Armchair with Detailed Stitching

- High backrest with integral lumbar support
- Stylish heavy duty arms













00	
7	7
4	4

CREAM 2007ATG/LCM

BROWN 2007ATG/LBW

	mm
SEAT WIDTH	520
SEAT DEPTH	505
SEAT HEIGHT 49	0-590
BACK WIDTH	510
BACK HEIGHT	690



Fleet

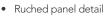




High Back Leather Faced Executive Armchair with Chrome Base







- Generously proportioned seat and backrest with sculptured foam
- Stylish heavy duty arms









	mm
SEAT WIDTH	510
SEAT DEPTH	490
SEAT HEIGHT 4	50-550
BACK WIDTH	510
BACK HEIGHT	710

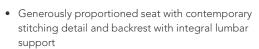


Weston



High Back Leather Faced Executive Armchair with Chrome Base















	mm
SEAT WIDTH	505
SEAT DEPTH	
SEAT HEIGHT 48	0-560
BACK WIDTH	500
BACK HEIGHT	700



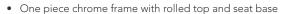
Aura

£272.00RRP



Contemporary Bonded Leather High Back Swivel Armchair with Chrome Base





- Integral chrome arms with bonded leather sleeves
- Available in 6 stunning colours and fabric version











NEW

BROWN BCL/9003/BW











OX BLOOD BCL/9003/OX BLACK BCL/9003/BK









Westminster

£265.00RRP





- Generously proportioned seat and backrest with stylish stitching detail and pronounced lumbar support
- Contemporary chrome armrests with leather pads













① SEAT WIDTH 510-515

② SEAT DEPTH 480
③ SEAT HEIGHT 495-595
④ BACK WIDTH 490
⑤ BACK HEIGHT 710









BLACK 2008ATG/LBK



SILVER 2008ATG/LSV



BLUE 2008ATG/LBL



BURGUNDY 2008ATG/LBY



CREAM 2008ATG/LCM

Predator

£287.00RRP

SEAT WIDTH

SEAT DEPTH

SEAT HEIGHT 450-550

520

500

Executive Ergonomic Gaming Style Office Chair with Integral Lumbar Support









Padded foldaway arms allowing the chair to sit closer to the desk















Avanti

£315.00RRP

Bonded Leather Medium Back Swivel Armchair with **Individual Back Cushions and Chrome Arms & Base**



- Stylish and contemporary designer executive armchair with integral chrome frame
- Bonded leather seat, back and armrest sleeves
- Available in 6 stunning colours with complementing cantilever versions available











FOREST GREEN BCL/5003/FGN



























Avanti £348.00RP

High Back







GREY BCL/6003/GY





BROWN BCL/6003/BW

1 SEAT WIDTH

② SEAT DEPTH

5 BACK HEIGHT

3 SEAT HEIGHT 490-570 BACK WIDTH



505

500

450

650















BLACK BCL/6003/BK





Coniston

£294.00RRP







High Back Fabric Executive Armchair with **Sculptured Stitching Detail**

- Generously proportioned seat and backrest with sculptured foam
- Stylish heavy duty fixed arms

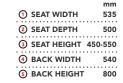
















£325.00RRP











- Contrasting black & white panels on seat and backrest
- Brushed satin frame detailing
- Built in lumbar support and folding arms





	mm
SEAT WIDTH	490
SEAT DEPTH	510
SEAT HEIGHT	530-630
BACK WIDTH	490
BACK HEIGHT	700







Troon

£345.00RRP

SEAT WIDTH 540 SEAT DEPTH 500 SEAT HEIGHT 490-540 BACK WIDTH 540 BACK HEIGHT 750

High Back Executive Leather Faced Armchair with Oak Effect Arms and Base



- Quality soft feel leather with substantial high backrest, stitching detail and pronounced lumbar support
- Large wooden base with metal under structure for additional stability, fitted with hooded castors
- Stylish arms fitted for additional user comfort















Titan

£321.00RRP

Oversized High Back Leather Effect Executive Chair with Integral Headrest





• Designer arms fitted with pads and additional pads for extra comfort

Waterfall seat front









	mm
SEAT WIDTH	550
SEAT DEPTH	525
3 SEAT HEIGHT 47	70-570
BACK WIDTH	530
PACK HEIGHT	70E



















Cloud

£362.00RRP

Leather Faced Managers Chair with Silver Finish to Armrests and Base







- Generously proportioned seat and backrest with contrasting stitching pattern
- Rolled integral headrest and waterfall seat front for













Brighton

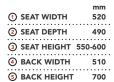
£383.00RRP

Luxurious Leather Faced Executive Armchair with Pronounced Lumbar Support



- Generously proportioned seat and backrest with stylishly co-ordinated stitching
- Stylish heavy duty armrests with leather pads



















Hudson

£441.00RRP

Stylish High Back Leather Faced Executive Armchair



- Co-ordinated stitching on the generously proportioned backrest and seat with pronounced lumbar support
- Stylish heavy duty armrests with leather pads









	mm
SEAT WIDTH	560
SEAT DEPTH	540
SEAT HEIGHT 55	0-600
BACK WIDTH	510
BACK HEIGHT	790



CREAM 608KTAG/LCM



BURGUNDY 608KTAG/LBY









Dijon

High Back Leather Faced Executive Armchair with Contrasting Piping and Chrome Base











Generously proportioned seat and backrest with integral lumbar support and pronounced waterfall

- Contemporary chrome armrests with leather pads
- Generous sculptured posture curved seat
- Contoured backrest cushion with integral lumbar support

	mm
SEAT WIDTH	560
SEAT DEPTH	530
SEAT HEIGHT 5	00-590
BACK WIDTH	540
BACK HEIGHT	820





£473.00RRP







Truro

High Back Leather Faced Executive Armchair with Contrasting Piping



- Generously proportioned seat with slight waterfall front and backrest with integral headrest and lumbar support
- Co-ordinated stitching on seat and backrest
- Designer armrests with leather pads















£473.00RRP









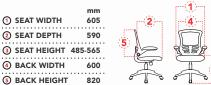


£474.00RRP

High Back Fabric Manager Chair with Slimline Seat & Back, Built-in Levers and Nylon Base with Silver Detail

- Designer seat and backrest with slim profile
- Height adjustable arms with padded armrests
- Available in three stunning colour combinations



















Aeros

£528.00RRP

The ultimate office chair, with stunning posture-supporting curves, concealed seat height control, weight activated auto-balance mechanism and 30-second assembly



- Sleek and beautiful design adds elegance to your workspace
- Ultimate comfort and convenience for longer work periods
- Specially shaped design for excellent lumbar support and good posture

		mm
	SEAT WIDTH	695
VAL	② SEAT DEPTH	675
2	③ SEAT HEIGHT	440-530
	4 BACK WIDTH	480
	(5) BACK HEIGHT	520

















£514.00RRP

Luxurious Black Leather Executive Chair

- Top grain cow leather with contrasting stitching to seat and backrest
- Padded & upholstered armrests

















£529.00RRP





Luxurious Black Leather Faced Gull-Wing Executive Armchair with Chrome Base

- High back quality leather faced executive armchair with pillowed overlay and height adjustable headrest
- Generously proportioned seat with posture curvature, pronounced waterfall front and contemporary stitching detail

	mm
① SEAT WIDTH	540
② SEAT DEPTH	510
3 SEAT HEIGHT 5	30-620
4 BACK WIDTH	580
(S) BACK HEIGHT	780

















Santiago

£550.00RRP

High Back Italian Leather Faced Executive Armchair with Integral Headrest and Chrome Base





- Generously proportioned seat with slight waterfall front and backrest with sculptured lumbar and spine
- Chrome armrests with leather pads





















Sandown

£565.00RRP

High Back Luxurious Leather Faced Executive Armchair with Integral headrest and Chrome Base



• Generously proportioned seat with slight waterfall front and backrest with co-ordinated stitching and integral lumbar support

• Chrome armrests with leather pads

















617KTAG/LBK







TASK/OPERATOR COLLECTION

FREE 48HR DELIVERY (U.K. MAINLAND) • NO MINIMUM ORDER ORDERS OUTSIDE U.K. MAINLAND - P.O.A



Java 100

£140.00RRP

High Back Operator Chair - Single Lever

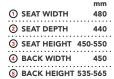


- Posture curved seat with waterfall front fitted with an under-seat skirt
- Contoured backrest with integrated lumbar support
- Black nylon base with gas height adjustment & fitted with twin wheel hooded castors













BLACK BCF/I300/BK



BLUE BCF/I300/BL



RED BCF/I300/RD



GREEN BCF/I300/GN



Java 100

£195.00RRP

High Back Operator Chair with Fixed Arms



BLACK BCF/I300/BK/A



BLUE BCF/I300/BL/A



RED BCF/I300/RD/A



GREEN BCF/I300/GN/A



GREY BCF/I300/GY/A

Java 100

£233.00RRP

High Back Operator Chair with Height Adjustable Arms



BLACK BCF/I300/BK/ADT



BLUE BCF/I300/BL/ADT



RED BCF/I300/RD/ADT



GREEN BCF/I300/GN/ADT



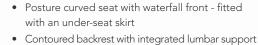
GREY BCF/I300/GY/ADT

Java 200

£149.00RRP

Medium Back Operator Chair - Twin Lever















	mm
① SEAT WIDTH	470
② SEAT DEPTH	445
3 SEAT HEIGHT 45	0-550
BACK WIDTH	450
(1) BACK HEIGHT 49	00-570









GREEN BCF/P505/GN



BLUE BCF/P505/BL



BLACK BCF/P505/BK



£205.00RRP



RED BCF/P505/RD/A



Medium Back Operator Chair with Fixed Arms



GREY BCF/P505/GY/A



GREEN BCF/P505/GN/A



BLUE BCF/P505/BL/A



BLACK BCF/P505/BK/A

Java 200

£243.00RRP



RED BCF/P505/RD/ADT



GREY BCF/P505/GY/ADT



GREEN BCF/P505/GN/ADT



Medium Back Operator Chair with Height Adjustable

BLUE BCF/P505/BL/ADT



BCF/P505/BK/ADT

Java 200 - Vinyl

Medium Back Operator Chair - Twin Lever



- Posture curved seat with waterfall front fitted with an under-seat skirt
- Contoured backrest with integrated lumbar support
- Certified to BS EN 1335 Level 3



FROM









NO ARMS BLACK VINYL BCF/P505/BKV

5/BKV **£149.00**RRP





FIXED ARMS BLACK VINYL BCF/P505/BKV

£205.00RRP



HEIGHT ADJUSTABLE ARMS BLACK VINYL BCF/P505/BKV **£243.00**RRP



	mm
1 SEAT WIDTH	470
② SEAT DEPTH	445
③ SEAT HEIGHT	450-550
4 BACK WIDTH	450

⑤ BACK HEIGHT 490-570

Java 300

£175.00RRP







Medium Back Operator Chair - Triple Lever

- Posture curved seat with waterfall front fitted with an under-seat skirt
- Independent seat tilt
- Contoured backrest with integrated lumbar support
- Certified to BS EN 1335 Level 3















BLUE BCF/P606/BL



GREY BCF/P606/GY



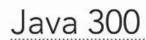
GREEN BCF/P606/GN



RED BCF/P606/RD



BLACK BCF/P606/BK



£200.00RRP



BLUE BCF/P606/BL/A



GREY BCF/P606/GY/A



GREEN BCF/P606/GN/A



RED BCF/P606/RD/A



BLACK BCF/P606/BK/A

Java 300

£268.00RRP



BLUE BCF/P606/BL/ADT



GREY GREEN
BCF/P606/GY/ADT
BCF/P606/GN/ADT





RED BCF/P606/RD/ADT



BLACK BCF/P606/BK/ADT

Nexus

£221.00RRP

Medium Back Designer Mesh Operator Chair



- Sculptured lumbar and spine support
- Gas height adjustment
- Back tilt adjustment (lockable) and back height adjustment









	mm
1 SEAT WIDTH	480
② SEAT DEPTH	480
3 SEAT HEIGHT	475-575
BACK WIDTH	445









BLUE BCM/K512/BL



RED BCM/K512/RD



Nexus

£304.00RRP

Medium Back Designer Mesh Operator Chair with Height Adjustable Arms



BLUE BCM/K512/BL/ADT



RED BCM/K512/RD/ADT



BLACK BCM/K512/BK/ADT

SEAT WIDTH SEAT DEPTH SEAT HEIGHT 440-540 BACK WIDTH 500 BACK HEIGHT 530

Severn

£381.00RRP

Ergonomic Medium Back Multi-functional Task Operator Chair with Adjustable Arms



- Medium contoured shaped backrest with 3D curvature incorporating lumbar and spine support
- Multi-set mechanism for gas seat height, backrest rake, forward seat tilt and seat slide
- Multi-directional, height adjustable arms











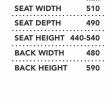












BLACK

1435MBSY/ABK

Thames

£395.00RRP

Ergonomic High Back 24 Hour Multi-functional Task Operator Chair with Adjustable Arms



- High contoured shaped backrest with 3D curvature incorporating lumbar and spine support
- Multi-set mechanism for gas seat height, backrest rake, forward seat tilt and seat slide
- Multi-directional, height adjustable arms
- Recommended for 24 hour use





















Babylon

£411.00RRP

24 Hour Operator Chair



- Triple paddle mechanism with tension control for individual user body weight
- Seat slide for increased seat depth
- Arms are height adjustable with multi-directional pads
- Recommended for 24 hour use















Babylon

£441.00RRP



- Bonded Leather



	mm
SEAT WIDTH	520
SEAT DEPTH	510
SEAT HEIGHT 50	00-580
BACK WIDTH	525
BACK HEIGHT	730











① SEAT WIDTH	mn 510
② SEAT DEPTH	470
③ SEAT HEIGHT 465	-545
4 BACK WIDTH	505
S BACK HEIGHT	590

Fortis

£441.00RRP

Bariatric Fabric Task/Managers Chair



• Posture curved seat with waterfall front and an under-seat skirt

• Contoured backrest with integrated lumbar support











N09 Arms **£50.00**RRP



Shark fin style hoop arms • Boxed in pairs - Code: N09

AD1 Arms **£58.00**RRP



Hoop style adjustable arms • Boxed in pairs - Code: AD1

STA Arms £67.00RRP



Hoop arms with satin back post

• Boxed in pairs - Code: STA

ADT Arms £83.00RRP



T-section adjustable arms

• Boxed in pairs - Code: ADT



Foot-Ring Conversion Kit £77.00 RP

- Fits any chair in task/operator range
- Includes gas lift, glides and adjustable foot-ring
- Seat height 555-815mm

Code: FCK

Hard Floor Castors

Set of 5 **£35.00**RRP

Glides

Set of 5 **£35.00**RRP



- Recommended for use on all hard floor surfaces including hardwood, ceramic tile, marble
- Non-marking

.....

- Highly manoeuvrable
- Fits all standard bases in the
- Set of 5 Code: SP01010



• Designed to give better stability over castors

- Suitable for both hard and soft floor surfaces
- Fits all standard bases in the range
- Set of 5 Code: GLIDE/PACK
- Singles Code: GLIDE **£4**RRP

Chair Mat - Carpet

£59.00RRP

Chair Mat - Hard Floor

£59.00RRP



- Lipped and studded chair mat for carpet
- 2mm Thick polypropylene mat protects carpet Dimensions (mm): 1200 (L)x900 (W)x2 (D)

Code: CP2C





- Lipped and non-studded chair mat for hard flooring
- 2mm Thick polypropylene mat protects hard flooring Dimensions (mm): 1200 (L)x900 (W)x2 (D)

Code: CP2HF

VISITORS/BOARDROOM

COLLECTION

FREE 48HR DELIVERY (U.K. MAINLAND) • NO MINIMUM ORDER ORDERS OUTSIDE U.K. MAINLAND - P.O.A











£208.00RRP

	mm
SEAT WIDTH	470
SEAT DEPTH	490
SEAT HEIGHT	510
BACK WIDTH	480
BACK HEIGHT	570

Nexus

£228.00RRP

Medium Back Two Tone Mesh Cantilever Chair with Chrome Frame, Integrated Armrests and Sculptured Lumbar & Spine Support





BLACK BCM/K512V/BK

	mm
SEAT WIDTH	480
SEAT DEPTH	505
SEAT HEIGHT	450
BACK WIDTH	450
BACK HEIGHT	510

STACKS 3 HIGH











Luna

£252.00RRP

Designer Mesh Cantilever Chair with Folding Arms and Black or Chrome Frame





530



4 BACK WIDTH

⑤ BACK HEIGHT























Luna - Two Tone

£252.00RRP



Designer Two Tone Mesh Cantilever Chair with Black Frame & Folding Arms



BLACK & ORANGE BCM/T1302V/OG







BLACK & RED BCM/T1302V/RD



BLACK & BLUE BCM/T1302V/BL





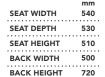


Hudson

£367.00RRP













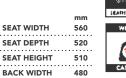




Truro

£411.00RRP





510

BACK HEIGHT











CREAM 609AV/LCM



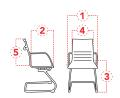
Santiago

£486.00RRP

Italian Leather Faced Cantilever Chrome Framed Visitors Armchair with Sculptured Spine and Lumbar Support



	mm
① SEAT WIDTH	537
② SEAT DEPTH	540
3 SEAT HEIGHT	530
4 BACK WIDTH	537
⑤ BACK HEIGHT	600









Sandown

£501.00RRP

Italian Leather Faced Cantilever Chrome Framed Visitors Armchair with Sculptured Spine and Lumbar Support



SEAT WIDTH	550
SEAT DEPTH	520
SEAT HEIGHT	490
BACK WIDTH	540
BACK HEIGHT	580







INDUSTRIAL/CONFERENCE COLLECTION

FREE 48HR DELIVERY (U.K. MAINLAND) • NO MIN ORDER (EXCEPT ISO) ORDERS OUTSIDE U.K. MAINLAND - P.O.A



SO Min order QTY 10

£63.00RRP

Traditional Style Black Framed Conference Chair



- · High quality moulded plastic rear back shell and under seat shell
- Black epoxy powdercoated steel oval tube frame
- Legs supplied with end caps to prevent damage to
- Stacks up to 5 high no assembly required

SO Min order QTY 10

£79.00RRP

Black Framed Conference Chair - Vinyl







Min order QTY 10

£83.00RRP

Traditional Style Chrome Framed Conference Chair



- High quality moulded plastic rear back shell and under-seat shell
- Robust chromed steel oval tube frame



- Legs supplied with end caps to prevent damage to
- Stacks up to 5 high no assembly required

Min order QTY 10

£96.00RRP

Chrome Framed Conference Chair - Vinyl









Tahara

£141.00RRP

Beech Framed Stackable Armchair - Vinyl





- Contoured upholstered seat with waterfall front
- Quality beech laminate frame with integral arm supports for increased aesthetics and durability
- Stacks up to 4 high for space efficient storage
- Wipe clean vinyl upholstery







£141.00RRP

Tahara

Beech Framed Stackable Armchair



- Contoured upholstered seat with waterfall front
- Quality beech laminate frame with integral arm supports for increased aesthetics and durability
- Stacks up to 4 high for space efficient storage



① SEAT WIDTH 530	(Ž	
② SEAT DEPTH 580		
3 SEAT HEIGHT 440	(5)	
4 BACK WIDTH 530		
S BACK HEIGHT 225	// \\	









Kore 2 per Box

£187.00RRP

Stylish Stackable Poly Chair with Padded Upholstered Seat, Chrome Frame and White Shell

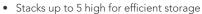


(1) SEAT WIDTH 400
(2) SEAT DEPTH 430
(3) SEAT HEIGHT 440
(4) BACK WIDTH 420
(5) BACK HEIGHT 410



BLUE BCP/S900/BL

- Hand hole in backrest for easy lifting
- Ideal for conference rooms, assembly halls and breakout areas









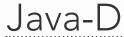






	mm
① SEAT WIDTH	470
② SEAT DEPTH	445
③ SEAT HEIGHT	590-720
A BACK WIDTH	

⑤ BACK HEIGHT 490-570



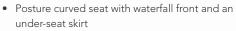
£237.00RRP



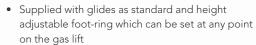






























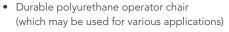


Derwent

£243.00RRP



Low Back Polyurethane Operator Chair CASUAL USE



- Spring loaded backrest mechanism
- Arms may be fitted retrospectively



	mm
SEAT WIDTH	470
② SEAT DEPTH	430
3 SEAT HEIGHT	430-530
BACK WIDTH	420
PACK HEIGHT	220





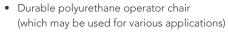
Derwent-D

£307.00RRP

0-3 HOURS



Low Back Polyurethane Draughtsmans Chair





• Foot-ring is height adjustable and can be set at any point on the gas lift

• Arms may be fitted retrospectively











Milano

£383.00RRP

Stylish & Modern Low Back Tub Chair Upholstered in a Durable Leather Faced Finish



- Stylish stitch detail and elegant line styling for a distinctively modern look
- Suitable for meeting room and reception areas
- Robust framework









	mm
① SEAT WIDTH	640
② SEAT DEPTH	600
③ SEAT HEIGHT	460
BACK WIDTH	640
⑤ BACK HEIGHT	250



Metro

£394.00RRP

Modern Cubed Armchair Upholstered in a Durable Leather Effect Finish

- Generous deep cushioned seat and backrest with sectional upholstery and stylish stitch detail
- Robust framework with mahogany stained leg frame
- Suitable for meeting room and reception areas





	mm
SEAT WIDTH	460
SEAT DEPTH	455
SEAT HEIGHT	450
BACK WIDTH	565
BACK HEIGHT	400





£410.00RRP

Modern Curved Armchair Upholstered in a Durable Leather Effect Finish

- Generous deep cushioned seat and backrest with sectional upholstery and stylish stitch detail
- Robust framework with mahogany stained leg frame
- Suitable for meeting room and reception areas







	mm
SEAT WIDTH	510
SEAT DEPTH	500
SEAT HEIGHT	510
BACK WIDTH	540
BACK HEIGHT	360

Metro

£510.00RRP

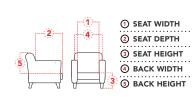
Medium Back Lounge Armchair Upholstered in a Durable Leather Effect Finish

- Generous deep cushioned seat and backrest with sectional upholstery and stylish stitch detail
- Robust framework with mahogany stained feet
- Suitable for meeting room and reception areas



560 430 530

450



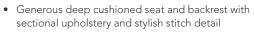


Metro

FROM **£441.00**RRP



Stylish & Modern Mid Back Tub Style Armchair
Upholstered in a Durable Leather Effect Finish



- Robust framework with mahogany stained feet
- Suitable for meeting room and reception areas



	mm
SEAT WIDTH	725
SEAT DEPTH	640
SEAT HEIGHT	430
BACK WIDTH	725
BACK HEIGHT	340





	mm
SEAT WIDTH	1050
SEAT DEPTH	540
SEAT HEIGHT	440
BACK WIDTH	1040
BACK HEIGHT	340



£868.00RRP THREE SEATER BROWN • 7783/BW

	mm
SEAT WIDTH	1510
SEAT DEPTH	540
SEAT HEIGHT	440
BACK WIDTH	1520
BACK HEIGHT	340





Valencia

FROM **£831.00**RRP

Contemporary Oversized Leather Faced Reception Chair • Classic Button Design



- Stunning stainless steel frame encompassing curvaceous leg design
- Cushions mounted to frame via straps for an almost 'suspended' feel









£831.00RRP SINGLE SEATER BLACK • BSL/X100/BK

	mm
SEAT WIDTH	760
SEAT DEPTH	520
SEAT HEIGHT	420
BACK WIDTH	760
BACK HEIGHT	480



£1,300.00RRP TWO SEATER BLACK • BSL/X101/BK

	mm
SEAT WIDTH	1390
SEAT DEPTH	520
SEAT HEIGHT	420
BACK WIDTH	1390
BACK HEIGHT	480

Belmont

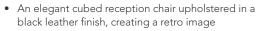
FROM **£831.00**RRP



Contemporary Cubed Leather Faced Reception Chair with Stainless Steel Frame

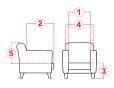
£831.00RRP SINGLE SEATER BLACK • BSL/X200/BK





- Oversized deep cushioned seat with low height supportive backrest
- Stylish stainless steel frame and integrated leg supports wrap around the chair to create an illusion of being 'suspended'

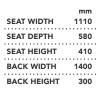
TENNIEN PROTO			
	mm		
SEAT WIDTH	560		
② SEAT DEPTH	580		
3 SEAT HEIGHT	410		
BACK WIDTH	860		
⑤ BACK HEIGHT	300		















£1,838.00RRP THREE SEATER BLACK • BSL/X202/BK

	mm
SEAT WIDTH	1660
SEAT DEPTH	580
SEAT HEIGHT	410
BACK WIDTH	1960
BACK HEIGHT	300

Wave Series

FROM

£162.00RRP

Contemporary Modular Reception Seating Collection



- Oversized deep cushioned seats
- Low and generously padded backrest with curvature for increased comfort and aesthetics

Please allow 28 working days from date of order

Product is non refundable





GROUP 1 - £411.00RRP

GROUP 2 - £454.00RRP

520

430

570

350

1 Armchair Unit

BSF/O600

1 SEAT WIDTH

SEAT DEPTH

3 SEAT HEIGHT

BACK WIDTH

⑤ BACK HEIGHT



BSF/O400

GROUP 1 - £367.00RRP GROUP 2 - £391.00RRP



Ordering & Pricing

Please use the code of your chosen unit, followed by the code of the fabric in which you would like the unit to be upholstered in i.e BTF/O700/YP110

For two tone fabrics, please specify the seat first and back/ base second i.e BSF/O100/YP110/YP081

Please note that if you specify fabrics from different fabric groups then the more expensive fabric group will determine the overall unit price

Available in the following Camira fabric groups:

Group 1: Phoenix

Group 2: Advantage & Xtreme

Please see page 94 for fabric swatches

(3) Rectangular Unit

BSF/O100

GROUP 1 - £272.00RRP

GROUP 2 - £287.00RRP

	mm
SEAT WIDTH	570
SEAT DEPTH	520
SEAT HEIGHT	430
BACK WIDTH	570
BACK HEIGHT	350



BELOW CONFIG

GROUP 1 FABRIC £2,277.00RRP

BELOW CONFIG

GROUP 1 FABRIC £3,348.00RRP

BELOW CONFIG GROUP 1 FABRIC **£2,842.00**RRP







4 Concave Unit

BSF/O300

GROUP 1 - £279.00RRP

GROUP 2 - £292.00RRP

SEAT WIDTH	230-450
SEAT DEPTH	520
SEAT HEIGHT	430
BACK WIDTH	570
BACK HEIGHT	350

(5) Convex Unit

BSF/O200

GROUP 1 - £279.00RRP

GROUP 2 - £292.00RRP

	mm
SEAT WIDTH	450-230
SEAT DEPTH	520
SEAT HEIGHT	430
BACK WIDTH	230
BACK HEIGHT	350

6 Armchair Unit Left Hand

BSF/O500

GROUP 1 - £367.00RRP

GROUP 2 - £391.00RRP

	mn
SEAT WIDTH	570
SEAT DEPTH	520
SEAT HEIGHT	430
BACK WIDTH	570
BACK HEIGHT	350



Custom Upholstery

Seating ranges with the symbol to the right on their respective catalogue page are available with custom upholstery.

Products with custom upholstery are subject to longer leadtimes which are specified on the respective product pages.

Available fabrics - all from Camira, are shown below and on the next page, along with examples of code conventions and pricing.



fabric scans are not colour accurate. Please request physical fabric sampes from **camirafabrics.cor** before ordering.

Phoenix - Group 1



Paseo YP019

Advantage - Group 2



sampes from camirafabrics.com before ordering.

Xtreme - Group 2





Code Examples

Custom products by nature are not stocked and currently are unavailable for purchase via our website, although this will be implemented soon.

For products which are currently available for custom upholstery, you can order via purchase order/email. Please note the following when ordering and/or reselling via your own website(s):

Please replace the part of the existing product code which specifies fabric, with the Camira fabric code of your choice, i.e;

ERGO/KTAG/M/YS081 (Black Ergo with Camira Xtreme Blizzard Seat)

ERGO/KTAG/GY/YS168 (Grey Ergo with Camira Xtreme Tortuga Seat)

In the case of two tone fabric requirements (where available), the seat fabric choice should be specified first and then the rest of the upholstery, i.e;

BSF/O200/YP105/YP106 (Wave Convex unit with Phoenix Belize Seat and Phoenix Calypso Base/Back)

It is also acceptable for purchase orders to state 'Ergo Black with Camira Xtreme Blizzard Seat'

Please note that in the case of two tone upholstery, the highest cost fabric group dicates the overall price of the unit.

COMMERCIAL DESKING COLLECTION

FREE 48HR DELIVERY (U.K. MAINLAND) ON ORDERS OVER £300 • PALLETISED DELIVERY ORDERS UNDER £300 ARE SUBJECT TO £30 DELIVERY CHARGE



Straight Desk

FROM **£220.00**RRP

Rectangular Desk with Cable Management & Modesty Panel

- 25mm top boards available in 4 finishes with 2 desk top cable ports
- 18mm modesty panel with 2 cable management ports
- Double strut cantilever legs in 2 powdercoated colour finishes









Ergonomic Desk

FROM **£319.00**RRP





Ergonomic Desk with Cable Management & Modesty Panels

- 25mm top boards available in 4 finishes with 3 desk top cable ports
- 18mm modesty panels with 4 cable management ports
- Double strut cantilever legs in 2 powdercoated colour finishes
- Height adjustable feet



Frame	Colour	WHITE TOP	OAK TOP	BEECH TOP	WALNUT TOP	Orientation	Width (mm)	Depth (mm)	Height (mm)	Price
T	Silver	ET/ED/1400/L/WH	ET/ED/1400/L/OK	ET/ED/1400/L/BE	ET/ED/1400/L/WN	Left-Hand	1400	800-1200	730	£319.00RRP
Щ,	Silver	ET/ED/1400/R/WH	ET/ED/1400/R/OK	ET/ED/1400/R/BE	ET/ED/1400/R/WN	Right-Hand	1400	800-1200	730	£319.00RRP
T	Silver	ET/ED/1600/L/WH	ET/ED/1600/L/OK	ET/ED/1600/L/BE	ET/ED/1600/L/WN	Left-Hand	1600	800-1200	730	£334.00RRP
Щ,	Silver	ET/ED/1600/R/WH	ET/ED/1600/R/OK	ET/ED/1600/R/BE	ET/ED/1600/R/WN	Right-Hand	1600	800-1200	730	£334.00RRP
T	Silver	ET/ED/1800/L/WH	ET/ED/1800/L/OK	ET/ED/1800/L/BE	ET/ED/1800/L/WN	Left-Hand	1800	800-1200	730	£438.00RRP
Щ	Silver	ET/ED/1800/R/WH	ET/ED/1800/R/OK	ET/ED/1800/R/BE	ET/ED/1800/R/WN	Right-Hand	1800	800-1200	730	£438.00RRP
	White	ET/ED1400L/WHWH	ET/ED1400L/OKWH	ET/ED1400L/BEWH	ET/ED1400L/WNWH	Left-Hand	1400	800-1200	730	£319.00RRP
بك	White	ET/ED1400R/WHWH	ET/ED1400R/OKWH	ET/ED1400R/BEWH	ET/ED1400R/WNWH	Right-Hand	1400	800-1200	730	£319.00RRP
T	White	ET/ED1600L/WHWH	ET/ED1600L/OKWH	ET/ED1600L/BEWH	ET/ED1600L/WNWH	Left-Hand	1600	800-1200	730	£334.00RRP
	White	ET/ED1600R/WHWH	ET/ED1600R/OKWH	ET/ED1600R/BEWH	ET/ED1600R/WNWH	Right-Hand	1600	800-1200	730	£334.00RRP
	White	ET/ED1800L/WHWH	ET/ED1800L/OKWH	ET/ED1800L/BEWH	ET/ED1800L/WNWH	Left-Hand	1800	800-1200	730	£438.00RRP
	White	ET/ED1800R/WHWH	ET/ED1800R/OKWH	ET/ED1800R/BEWH	ET/ED1800R/WNWH	Right-Hand	1800	800-1200	730	£438.00RRP

FREE 48HR DELIVERY (U.K. MAINLAND) ON ORDERS OVER £300 • ORDERS UNDER £300 ARE SUBJECT TO £30 DELIVERY CHARGE

Mobile Pedestal

£224.00RRP



Mobile Pedestal with Castors for Mobility. Low Height Allows Unit to Slide Under Desk. Available with 2 & 3 Drawers

- 25mm thick tops
- Metal to metal fixings
- 18mm thick side walls
- 18mm thick back board
- Fits A4 or foolscap
- Anti-tilt design
- Central locking mechanism
- Stylish metal handles
- Solid box drawer construction
- 5kg drawer weight capacity













2 DRAWER UNIT

Finish	Code
WALNUT	ET/MOBPED/2/WN
BEECH	ET/MOBPED/2/BE
OAK	ET/MOBPED/2/OK
WHITE	ET/MOBPED/2/WH

3 DRAWER UNIT

Finis	h Code
WALNU	T ET/MOBPED3/WN
BEECI	H ET/MOBPED3/BE
OAI	K ET/MOBPED3/OK
WHIT	E ET/MOBPED3/WH

Desk High Pedestal

FROM **£317.00**RRP



- 25mm thick tops
- Metal to metal fixings
- 18mm thick side walls
- Adjustable feet
- 18mm thick back board
- Fits A4 or foolscap



- 5kg drawer weight capacity
- Anti-tilt design
- Central locking mechanism
- Stylish metal handles
- Solid box drawer construction









600MM DEPTH UNIT

		•
	Finish	Code
	WALNUT	ET/PED/600/WN
	BEECH	ET/PED/600/BE
Nº	OAK	ET/PED/600/OK
	WHITE	ET/PED/600/WH

WALNUT

800MM DEPTH LINIT

COOMINI DEFITI ONLI				
Fin	nish (Code		
WALN	IUT I	ET/PED/800/WN		
BEE BEE	сн і	ET/PED/800/BE		
•	AK I	ET/PED/800/OK		
WH	ITE I	ET/PED/800/WH		

FREE 48HR DELIVERY (U.K. MAINLAND) ON ORDERS OVER £300 • ORDERS UNDER £300 ARE SUBJECT TO £30 DELIVERY CHARGE

Filing Cabinet

FROM **£404.00**RRP





Available with 2, 3 & 4 Drawers

- 25mm thick tops
- Metal to metal fixings
- 18mm thick side walls
- 18mm thick back board
- Fits A4 or foolscap
- Anti-tilt design
- Central locking mechanism
- Stylish metal handles
- Solid box drawer construction
- 5kg drawer weight capacity





Drawers No.	WHITE	OAK	ВЕЕСН	WALNUT
2	ET/FC/2D/WH	ET/FC/2D/OK	ET/FC/2D/BE	ET/FC/2D/WN
3	ET/FC/3D/WH	ET/FC/3D/OK	ET/FC/3D/BE	ET/FC/3D/WN
4	ET/FC/4D/WH	ET/FC/4D/OK	ET/FC/4D/BE	ET/FC/4D/WN

Bookcase

FROM **£208.00**RRP





Available with 1, 3 & 4 Shelves

- 25mm thick tops 20kg shelf weight capacity
- Metal to metal fixings
- 18mm thick side walls and back board
- Adjustable feet
- Adjustable shelves;

800mm unit - 1x Adjustable

1600mm unit

- 2x Adjustable/1x fixed

2000mm unit

- 3x Adjustable/1x fixed











WALNUT

Shelves No.	WHITE	OAK TOP	BEECH TOP	WALNUT TOP
1	ET/BC/800/WH	ET/BC/800/OK	ET/BC/800/BE	ET/BC/800/WN
3	ET/BC/1600/WH	ET/BC/1600/OK	ET/BC/1600/BE	ET/BC/1600/WN
4	ET/BC/2000/WH	ET/BC/2000/OK	ET/BC/2000/BE	ET/BC/2000/WN

Cupboard

FROM **£277.00**RRP





Available with 1, 3 & 4 Shelves

- 25mm thick tops Metal to metal fixings
- 18mm thick side walls and back board
- Adjustable feet • 20kg shelf weight capacity
- Locking doors Metal handles
- Adjustable shelves;

800mm unit - 1x Adjustable

1600mm unit

- 2x Adjustable/1x fixed

2000mm unit - 3x Adjustable/1x fixed











WALNUT

Shelves No.	WHITE	OAK	BEECH	WALNUT
1	ET/CB/800/WH	ET/CB/800/OK	ET/CB/800/BE	ET/CB/800/WN
3	ET/CB/1600/WH	ET/CB/1600/OK	ET/CB/1600/BE	ET/CB/1600/WN
4	ET/CB/2000/WH	ET/CB/2000/OK	ET/CB/2000/BE	ET/CB/2000/WN

FREE 48HR DELIVERY (U.K. MAINLAND) ON ORDERS OVER £300 • ORDERS UNDER £300 ARE SUBJECT TO £30 DELIVERY CHARGE

VERSA-TABLES COLLECTION FREE 48HR DELIVERY (U.K. MAINLAND) • NO MINIMUM ORDER ORDERS OUTSIDE U.K. MAINLAND - P.O.A 100



Deceptively simple and extremely **versa**tile, the versa-tables range offers multipurpose tabular solutions at an unbeatable price.

A wide selection of product options combined with multiple top and leg finishes will suit any space, colour and usage requirement.







Standard modular table range with powdercoated steel frame

- 18mm MFC tops with 2.5mm impact resistant ABS edging
- Spiral stackable
- Powdercoated 16 gauge
- Heavy duty adjustable feet

lmage	SKU	Description	Width (mm)	Depth (mm)	Height (mm)	Price
	MOD/800/SB	Square - Beech Top/Silver Frame	800	800	725	£154.00RRP
	MOD/1200/BB	Rectangular - Beech Top/Black Frame	1200	800	725	£162.00RRP
	MOD/1200/SB	Rectangular - Beech Top/Silver Frame	1200	800	725	£162.00RRP
	MOD/1400/BB	Rectangular - Beech Top/Black Frame	1400	800	725	£174.00 ^{RRP}
	MOD/1400/SB	Rectangular - Beech Top/Silver Frame	1400	800	725	£174.00 ^{RRP}
	MOD/1600/BB	Rectangular - Beech Top/Black Frame	1600	800	725	£184.00 ^{RRP}
	MOD/1600/SB	Rectangular - Beech Top/Silver Frame	1600	800	725	£184.00 ^{RRP}

Modular table range with folding tubular chrome frame

- 25mm MFC tops with 2.5mm impact resistant ABS edging
- Folding frame
- 16 gauge tubular steel chrome legs
- Heavy duty adjustable feet
- locking safety device

Image	SKU	Description	Width (mm)	Depth (mm)	Height (mm)	Price
I	F-MOD/1200/CB	Rectangular - Beech Top/Chrome Legs	1200	800	725	£404.00RRP
1 1	F-MOD/1200/CWH	Rectangular - White Top/Chrome Legs	1200	800	725	£404.00RRP
1	F-MOD/1600/CB	Rectangular - Beech Top/Chrome Legs	1600	800	725	£433.00RRP
1 1	F-MOD/1600/CWH	Rectangular - White Top/Chrome Legs	1600	800	725	£433.00RRP
11	F-MOD/1600S/CB	Semi Circular - Beech Top/Chrome Legs	1600	800	725	£487.00RRP
II	F-MOD/1600S/CWH	H Semi Circular - White Top/Chrome Legs	1600	800	725	£487.00RRP



Amelia

£128.00RRP

Stylish & Lightweight Medium Back Fabric Chair



- Comfortable fabric chair with detailed panel stitching
- Solid beech legs
- Available in four stunning colours



	mm
SEAT WIDTH	480
SEAT DEPTH	385
SEAT HEIGHT	
BACK WIDTH	440
BACK HEIGHT	



PURPLE BCF/B570/PL



MUSTARD BCF/B570/MT



DENIM BCF/B570/DN



Flow

£228.00RRP

Designer Poly Swivel Chair with White Shell and Chrome Base

SEAT WIDTH

SEAT DEPTH

BACK HEIGHT

SEAT HEIGHT 460-540 BACK WIDTH







460

425

440

400









Nordic


£242.00RRP

Compact High Gloss Workstation with Contemporary Curves and Spacious Storage Drawer

- High gloss 42mm hollow board construction
- Available in stunning white or black high gloss finish
- Single underdesk drawer















Finish			Width (mm)	Depth (mm)	Height (mm)	Price
	White High Gloss	BDW/F210/WH	1100	590	760	£242.00RRP
	Black High Gloss	BDW/F210/BK	1100	590	760	£242.00RRP

Tyrol

£242.00RRP

Compact Workstation with Suspended Underdesk Drawer

- 15mm MFC Melamine top
- Steel square tubular legs with black or white powder coating
- Available in oak and walnut finish
- Single suspended underdesk drawer



















OAK FINISH - WHITE LEGS BDW/I201/WH-OK

WALNUT FINISH - BLACK LEGS BDW/I201/BK-WN

WALNUT FINISH - WHITE LEGS BDW/I201/WH-WN

Woo	od Finish	WHITE FRAME	BLACK FRAME	Width (mm)	Depth (mm)	Height (mm)	Price
	Walnut	BDW/I201/WH-WN	BDW/I201/BK-WN	1200	600	730	£242.00RRP
	Oak	BDW/I201/WH-OK	BDW/I201/BK-OK	1200	600	730	£242.00RRP

Vienna

£253.00RRP

Compact Two Tier Workstation with Stylish Feature Frame and Upper Storage Shelf

- 15mm MFC Melamine top available in oak and walnut finish
- Steel square tubular frame with black or white powdercoating
- Three open storage compartments and complementing upper shelf









OAK FINISH - BLACK FRAME BDW/I203/BK-OK



OAK FINISH - WHITE FRAME BDW/I203/WH-OK



WALNUT FINISH - BLACK FRAME BDW/I203/BK-WN



WALNUT FINISH - WHITE FRAME BDW/I203/WH-WN

W	ood Finish	WHITE FRAME	BLACK FRAME
	Walnut	BDW/I203/WH-WN	BDW/I203/BK-WN
	Oak	BDW/I203/WH-OK	BDW/I203/BK-OK

Tromso

£286.00RRP

Compact Workstation with White Legs, Stylish Complementing Drawer and Open Storage Compartment

- 15mm MFC Melamine top
- Steel tubular legs with white powdercoating
- Available in oak and walnut finish
- Single underdesk drawer and open storage compartment

WALNUT FINISH BDW/I202/WH-WN







OAK FINISH BDW/I202/WH-OK



Wood	d Finish	WHITE LEG	
AND P	Walnut	BDW/I202/WH-WN	
	Oak	BDW/I202/WH-OK	

CONTRACT COLLECTION

PLEASE ALLOW 5-7 WORKING DAYS FOR DELIVERY (U.K. MAINLAND)
ORDER VALUE:

£0-250 - £44 DELIVERY £251-2000 - £72 DELIVERY £2001+ - £143 DELIVERY

We accept returned goods within 14 days of delivery, in perfect condition and in their original packaging. This excludes any bespoke products. There is a 20% restocking fee which would be deducted from the credit for the goods. If a collection is also required, it would be charged at the same rate as the delivery.

If there are any issues with your order, for example transport damage or anything is incorrect, please contact us so that we can resolve that for you. Issues need to be reported within 7 days, so please check your shipments on receipt and if dropshipping.

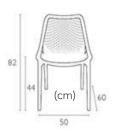


Breeze 4 per Box

£594.00 RRP/PER BOX

Multipurpose Side Chair

- Manufactured with polypropylene and reinforced with glass fibre
- Suitable for indoor and outdoor use
- Stacks up to 4 high
- Available in 8 stunning colours;

















ORANGE BCP/Z100/OG



RED BCP/Z100/RD



TAUPE BCP/Z100/TP



GREEN BCP/Z100/GN



WHITE BCP/Z100/WH



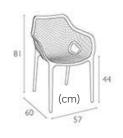
YELLOW BCP/Z100/YL

Breeze 4 per Box

£660.00 RRP/PER BOX

Multipurpose Side Chair

- Manufactured with polypropylene and reinforced with glass fibre
- Suitable for indoor and outdoor use
- Stacks up to 4 high
- Available in 8 stunning colours;















BLACK BCP/Z101/BK



ANTHRACITE BCP/Z101/AN



ORANGE BCP/Z101/OG



TAUPE BCP/Z101/TP



GREEN BCP/Z101/GN



WHITE BCP/Z101/WH



YELLOW BCP/Z101/YL



Breeze 4 per Box

£867.00RRP/PER BOX

4 Leg Mid Height Barstool

- Manufactured with polypropylene and reinforced with glass fibre
- Suitable for indoor and outdoor use
- Available in 7 stunning colours;

















GREEN BCP/Z102/GN

WHITE BCP/Z102/WH











Breeze 4 per Box

£893.00RRP/PER BOX

4 Leg High Height Barstool

- Manufactured with polypropylene and reinforced with glass fibre
- Suitable for indoor and outdoor use
- Available in 7 stunning colours;















GREEN BCP/Z103/GN



BLACK BCP/Z103/BK







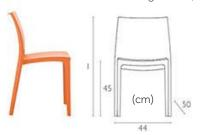


Tapa

£118.00RRP EACH

Multipurpose Heavy Duty Side Chair

- Manufactured high grade, recyclable polypropylene
- Heavy duty and suitable for commercial use
- Suitable for indoor and outdoor use
- Stacks up to 6 high
- Available in 8 stunning colours;











ANTHRACITE BCP/Z106/AN



GREEN BCP/Z106/GN



LIGHT BLUE BCP/Z106/LB



OLIVE GREEN BCP/Z106/OL



SILVER GREY BCP/Z106/SV



WHITE BCP/Z106/WH



Tapa

4 per Box

£713.00RRP/PER BOX

4 Leg Mid Height Barstool

- Manufactured with polypropylene and reinforced with glass fibre
- Suitable for indoor and outdoor use
- Available in 5 stunning colours;

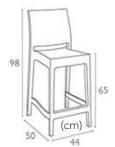




















WHITE BCP/Z107/WH

Tapa

4 per Box

£744.00RRP/PER BOX

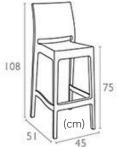
4 Leg High Height Barstool

- Manufactured with polypropylene and reinforced with glass fibre
- Suitable for indoor and outdoor use
- Available in 5 stunning colours;





















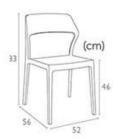
Inca

£138.00RRP EACH

Multipurpose Side Chair

- Manufactured with polypropylene and reinforced with glass fibre
- Suitable for indoor and outdoor use
- Stacks up to 6 high
- Available in 6 stunning colours;







WHITE BCP/Z109/WH



TAUPE BCP/Z109/TP



RED BCP/Z109/RD



GREY BCP/Z109/GY



BLACK BCP/Z109/BK



Venice

£145.00RRP EACH

Multipurpose Side Chair

- Manufactured from weather resistant polypropylene
- Suitable for indoor and outdoor use
- Stacks up to 6 high
- Available in 7 stunning colours;



















BLACK BCP/Z104/BK

BROWN BCP/Z104/BW

ANTHRACITE BCP/Z104/AN

TAUPE BCP/Z104/TP

£152.00RRP EACH

TEAK WH BCP/Z104/TK BCI

WHITE BCP/Z104/WH

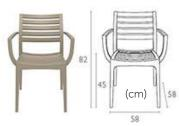
Venice

Multipurpose Armchair

- Manufactured from weather resistant polypropylene
- Suitable for indoor and outdoor use
- Stacks up to 6 high
- Available in 7 stunning colours;











BLACK BCP/Z105/BK



BROWN BCP/Z105/BW



ANTHRACITE BCP/Z105/AN



SILVER GREY BCP/Z105/SV



TEAK BCP/Z105/TK



WHITE BCP/Z105/WH



Rio

£134.00RRP EACH

Rattan Style Stacking Side Chair

- Weather resistant resin with reinforced glass fibre material
- Ideal for commercial use
- Suitable for indoor and outdoor use
- Stacks up to 6 high
- UV protected & available in 2 colours;







Rio

Rattan Style Stacking Armchair

- Weather resistant resin with reinforced glass fibre material
- Ideal for commercial use
- Suitable for indoor and outdoor use
- Stacks up to 6 high
- UV protected & available in 2 colours;



£152.00RRP EACH









Rio

4 per Box

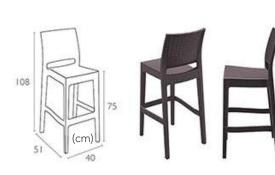
£744.00RRP/PER BOX

Multipurpose Barstool

- Weather resistant resin with reinforced glass fibre material
- Ideal for commercial use
- Suitable for indoor and outdoor use
- Stacks up to 4 high
- UV protected & available in 2 colours;











Hub

Vintage Style Multipurpose Side Chair

- Wipe clean ribbed faux leather with vertical stitch detail to complement tubular frame
- Padded back & seat
- Available in 5 alluring colours;





GOLD BCP/Z110/GD









Hub

£286.00RRP EACH

Vintage Style Multipurpose Barstool

- Wipe clean ribbed faux leather with vertical stitch detail to complement tubular frame
- Padded back & seat
- Available in 5 alluring colours;



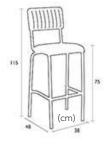





GOLD BCP/Z111/GD















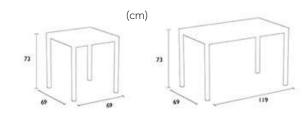




Endura - Driftwood £407.00 FROM

Versatile Breakout Table

- Solid powder-coated 4 leg frame
- Unique design and hard-wearing wood top
- Available in 2 sizes;







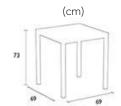
Endura - Anthracite

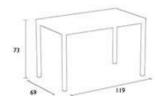
FROM **£407.00**RRP

Versatile Breakout Table

- Solid powder-coated 4 leg frame
- Unique design and hard-wearing wood top
- Available in 3 sizes;













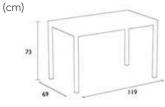
Endura - New Wood

FROM **£559.00**RRP

Versatile Breakout Table

- Solid powder-coated 4 leg frame
- Unique design and hard-wearing wood top
- Available in 2 sizes;









Endura - Driftwood £145.00 FROM

Versatile Breakout Table Top

- Unique design hard-wearing table top
- Stain resistant, heat resistant & suitable for indoor and outdoor use.
- Available in 2 shapes and 2 sizes;



SQUARE



60x60x1.2cm BTT/Z131/DW **£145.00**RRP

67x67x1.2cm BTT/Z133/DW **£175.00**RRP

ROUND



60x60x1.2cm BTT/Z132/DW **£145.00**RRP

67x67x1.2cm BTT/Z134/DW **£175.00**RRP

Endura - Anthracite £145.00 FROM

Versatile Breakout Table Top

- Unique design hard-wearing table top
- Stain resistant, heat resistant & suitable for indoor and outdoor use.
- Available in 2 shapes and 2 sizes;

SQUARE



60x60x1.2cm BTT/Z135/AN **£145.00**RRP 67x67x1.2cm BTT/Z137/AN **£175.00**RRP

ROUND



60x60x1.2cm BTT/Z136/AN **£145.00**RRP 67x67x1.2cm BTT/Z138/AN **£175.00**RRP

Endura - New Wood £145.00 FROM £145.00 RP

Versatile Breakout Table Top

- Unique design hard-wearing table top
- Stain resistant, heat resistant & suitable for indoor and outdoor use.
- Available in 2 shapes and 2 sizes;







60x60x1.2cm BTT/Z139/WD **£145.00**RRP

67x67x1.2cm BTT/Z141/WD **£175.00**RRP

ROUND



60x60x1.2cm BTT/Z140/WD **£145.00**RRP

67x67x1.2cm BTT/Z142/WD **£175.00**RRP

Endura - White

FROM **£145.00**RRP

Versatile Breakout Table Top

- Unique design hard-wearing table top
- Stain resistant, heat resistant & suitable for indoor and outdoor use.
- Available in 2 shapes and 2 sizes;

SQUARE



60x60x1.2cm BTT/Z143/WH **£145.00**RRP

67x67x1.2cm BTT/Z145/WH **£175.00**^{RRP}

ROUND



60x60x1.2cm BTT/Z144/WH **£145.00**RRP 67x67x1.2cm BTT/Z146/WH **£175.00**RRP

Chicago - Base

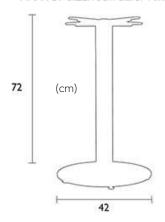
FROM **£142.00**RRP

Versatile Breakout Table Base

- Durable black powder-coated steel
- Available in 2 styles;

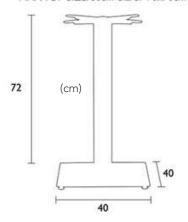


FOR USE WITH ROUND TOPS MAX TOP SIZE: 75cm dia. or 70x70cm





FOR USE WITH SQUARE TOPS MAX TOP SIZE: 80cm dia. or 70x70cm









RB BOSS RANGE FREE 48HR DELIVERY (U.K. MAINLAND) NO MINIMUM ORDER

ORDERS OUTSIDE U.K. MAINLAND - P.O.A

ALL OTHER RB RANGES ORDERS OVER £200 - FREE 48HR DELIVERY (U.K. MAINLAND)

ORDERS UNDER £200 INCUR £20 DELIVERY CHARGE ORDERS OUTSIDE U.K. MAINLAND - P.O.A

PLEASE NOTE THAT ALL PRODUCTS IN THE RBUK HARDWARE RANGE ARE PRICED AS SINGLE UNITS.

PLEASE MULTIPLY THE RRP X PACK UNIT QUANTITY WHERE APPLICABLE.

Legal Disclaimer All information including prices are correct at time of publishing. It may be necessary to change prices either up or down, from time to time. Any price changes will be confirmed to you at the time of ordering. Every reasonable care has been taken to ensure that descriptions and colour matching are accurate. However, all measurements quoted are approximate and the reproduction of colours is as accurate as photographic and publishing processes will allow. If a product is recalled for any reason, you will be contacted.

Contents

Boon Modular Cube Shelf Storage System	3a-4a
MAXX Modular Shelving System	5 a
SUMO Lightweight & Reliable Shelving	6a
Floating Shelves Modern & Contemporary Classics	7 a
Radiator Shelves A New Shelf Space in Minutes!	8a
Twin Slot The Ultimate Shelving System	9a-10a
Anti-bacterial Twin Slot The Ultimate Shelving System with an Antibacterial Coating	11a-12a
All-in-one Twin Slot Kits Everything you need in a box	13a-14a
RB Boss Boltless Shelving Heavy duty, robust and made to last	15a-16a
RB Boss FastLok Boltless Shelving Heavy duty, fast to build and made to last	17a-18a
RB Boss FastLok Boltless Outdoor Mesh Shelving Robust All-Weather units that are fast to build and made to last	19a-20a
Decorative Shelf Brackets Create stylish yet functional storage around your home, garage or office	21a-22a
Heavy Duty Shelf Brackets Perfect for the heavier jobs around your home, garage or office	23a-24a



SHELVING & STORAGE SOLUTIONS





Modular Freestanding Shelving Units That Are Robust & Versatile

Our Maxx range of modular shelving units provide a highly customisable storage solution that can extended vertically or horizontally specifically to suit your space requirements.

Simply choose your preferred colour of shelf board and frame along with feet and fixing kit and you'll have everything you need to create a fully modular shelving system. Just three components offer endless configuration potential.



















Sturdy, Simple & Lightweight



Lightweight Shelving That Packs a Punch

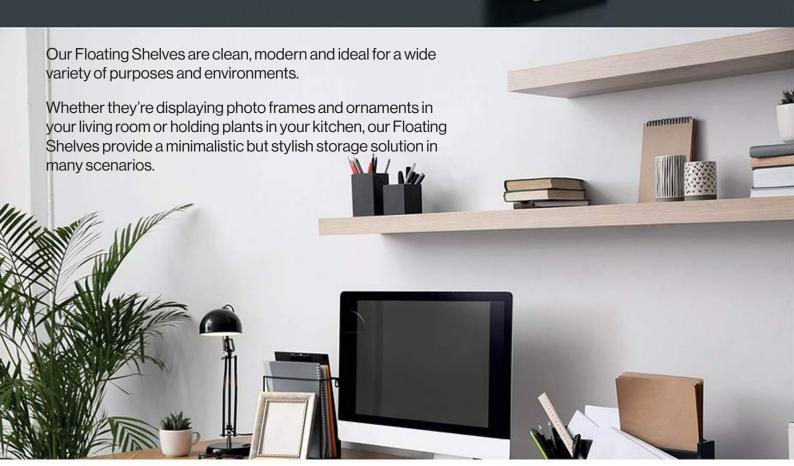
Our Sumo Shelving Boards feature a particle board frame with honey comb inside - offering a lightweight and sturdy construction. Low weight and easy to assemble, Sumo Shelves are perfect for any home, garage or workplace when combined with our contemporary stainless steel Sumo Arc brackets.







Floating Shelves Timeless & Contemporary



Floating Shelf - Oak	SKU	Size	RRP
	10802	600x230x38mm	£19.00
	10807	900x230x38mm	£23.00

Floating Shelf - Walnut	SKU	Size	RRP
	10804	600x230x38mm	£19.00
	10810	900x230x38mm	£23.00

Floating Shelf - Maple	SKU	Size	RRP
	10803	600x230x38mm	£19.00
	10809	900x230x38mm	£23.00

Floating Shelf - Gloss Black	SKU	Size	RRP
	10801	600x235x38mm	£19.00
	10806	900x235x38mm	£23.00

Floating Shelf - Gloss White	SKU	Size	RRP
	10800	600x235x38mm	£19.00
P Brake	10805	900x235x38mm	£23.00

Floating Media Shelf	SKU	Size	RRP
0	21379 (white)	600x150x18mm	£75.00
	21386 (anthracite)	900x150x18mm	£85.00



Premium Easy Fit Radiator Shelves

Transform unused space and add extra functionality to your radiators with our range of simple to install Radiator Shelves. With no wall drilling required and all fixings and installation instructions included, you can assemble one of our Easyfit Radiator Shelves within a matter of minutes!

Simply follow our easy to follow 2 step guide! It's as simple as screwing the shelf brackets to the Radiator Shelf Board and slotting the finished unit behind your radiator.

Radiator Shelf - Matte White	SKU	Size	RRP
	4501	600x150x18mm	£30.00
35	4525	900x150x18mm	£36.00
9 1111111	4563	1200x150x18mm	£45.00

Radiator Shelf - Oak	SKU	Size	RRP
I	13390	600x150x18mm	£34.00
3 1111111	13391	900x150x18mm	£40.00
	13392	1200x150x18mm	£53.00



Radiator Shelf - High Gloss Black	SKU	Size	RRP
	13396	600x150x18mm	£45.00
	13397	900x150x18mm	£53.00
3 [11]	13398	1200x150x18mm	£64.00

Twin Slot



The ultimate modular shelving system



	SKU	Description	Size (mm)	Units per Pack	Finish	Unit RRP (£)
	10002-00039	TWIN SLOT UPRIGHT	450	2	WHITE	2.54
Г	10002-00106	TWIN SLOT UPRIGHT	950	2	WHITE	5.57
	10002-00107	TWIN SLOT UPRIGHT	1400	2	WHITE	9.05
	10002-00108	TWIN SLOT UPRIGHT	2060	2	WHITE	10.77
	10002-00120	TWIN SLOT UPRIGHT	450	2	SILVER	3.19
ı	10002-00052	TWIN SLOT UPRIGHT	950	2	SILVER	5.57
	10202-00010	TWIN SLOT U BRACKET	170	10	WHITE	1.46
	10202-00019	TWIN SLOT U BRACKET	220	10	WHITE	2.28
	10202-00028	TWIN SLOT U BRACKET	270	10	WHITE	2.41
Г	10202-00037	TWIN SLOT U BRACKET	320	10	WHITE	2.77
	10202-00046	TWIN SLOT U BRACKET	370	10	WHITE	3.11
	10202-00055	TWIN SLOT U BRACKET	470	10	WHITE	5.25
	10202-00063	TWIN SLOT U BRACKET	570	10	WHITE	6.80
	10202-00016	TWIN SLOT U BRACKET	170	10	SILVER	1.46
	10202-00025	TWIN SLOT U BRACKET	220	10	SILVER	2.28
	10202-00034	TWIN SLOT U BRACKET	270	10	SILVER	2.41
	10202-00043	TWIN SLOT U BRACKET	320	10	SILVER	2.77
	10202-00052	TWIN SLOT U BRACKET	370	10	SILVER	3.11
-	10202-00061	TWIN SLOT U BRACKET	470	10	SILVER	5.25
	5231-0150-1	TWIN SLOT FLEXIBLE BOOKEND	150	2	WHITE	4.48
	5231-0200-1	TWIN SLOT FLEXIBLE BOOKEND	200	2	WHITE	5.76
	5231-0250-1	TWIN SLOT FLEXIBLE BOOKEND	250	2	WHITE	7.04

What do I need for the perfect Twin Slot Shelving System?

Twin Slot Uprights and Twin Slot U-Brackets are the two main components which are integral to the Twin Slot Shelving System. When assembled together - along with a shelf board, they provide an unrivalled storage solution which is modular, versatile, heavy duty and easily adjustable.

Twin Slot Shelving is fully modular, allowing you build exactly what you need, add to the system and easily adjust the height of shelves at any time. The shelves can be installed into almost any area of your home, garage, shed or workplace.



Step 1: Choosing your Twin Slot Uprights

We offer Twin Slot Uprights in White, Black, Silver & Chrome in lengths of up to 2060mm.

We also offer an Antibacterial range of Uprights.



Step 2: Choosing Your Twin Slot U-Brackets

We offer Twin Slot U-Brackets in White, Black, Silver & Chrome in lengths of up to 570mm. We also offer an Antibacterial range of U-Brackets.



Step 3: Choosing a Compatible Shelf Board

We offer a wide selection of different Shelf Boards that are compatible with our Twin Slot range such as our Lite Decor Shelf or our Melamine Shelves.



SKU	Description	Size (mm)	Units per Pack	Finish	Unit RRP (£)
15298-WHT	TWIN SLOT UPRIGHT BIO-COAT	430	2	WHITE	2.54
15299-WHT	TWIN SLOT UPRIGHT BIO-COAT	710	2	WHITE	4.24
15300-WHT	TWIN SLOT UPRIGHT BIO-COAT	1000	2	WHITE	5.57
15298-BLK	TWIN SLOT UPRIGHT BIO-COAT	430	2	BLACK	2.54
15300-BLK	TWIN SLOT UPRIGHT BIO-COAT	1000	2	BLACK	5.57
15299-SLV	TWIN SLOT UPRIGHT BIO-COAT	710	2	SILVER	4.24
15300-SLV	TWIN SLOT UPRIGHT BIO-COAT	1000	2	SILVER	5.57
15300-CHR	TWIN SLOT UPRIGHT BIO-COAT	1000	2	CHROME	8.18
15349-WHT	TWIN SLOT U BRACKET BIO-COAT	120	10	WHITE	1.28
15350-WHT	TWIN SLOT U BRACKET BIO-COAT	170	10	WHITE	1.46
15351-WHT	TWIN SLOT U BRACKET BIO-COAT	220	10	WHITE	2.28
15352-WHT	TWIN SLOT U BRACKET BIO-COAT	270	10	WHITE	2.41
15353-WHT	TWIN SLOT U BRACKET BIO-COAT	320	10	WHITE	2.77
15354-WHT	TWIN SLOT U BRACKET BIO-COAT	370	10	WHITE	3.11
15355-WHT	TWIN SLOT U BRACKET BIO-COAT	470	10	WHITE	5.25
15356-WHT	TWIN SLOT U BRACKET BIO-COAT	570	10	WHITE	6.80
15357-WHT	TWIN SLOT U BRACKET BIO-COAT	610	10	WHITE	8.09
15352-BLK	TWIN SLOT U BRACKET BIO-COAT	270	10	BLACK	2.41
15354-BLK	TWIN SLOT U BRACKET BIO-COAT	370	10	BLACK	3.11
15349-SLV	TWIN SLOT U BRACKET BIO-COAT	120	10	SILVER	1.28
15350-SLV	TWIN SLOT U BRACKET BIO-COAT	170	10	SILVER	1.46
15351-SLV	TWIN SLOT U BRACKET BIO-COAT	220	10	SILVER	2.28
15352-SLV	TWIN SLOT U BRACKET BIO-COAT	270	10	SILVER	2.41
15354-SLV	TWIN SLOT U BRACKET BIO-COAT	370	10	SILVER	3.11
15350-CHR	TWIN SLOT U BRACKET BIO-COAT	170	10	CHROME	2.54
15351-CHR	TWIN SLOT U BRACKET BIO-COAT	220	10	CHROME	3.59
15352-CHR	TWIN SLOT U BRACKET BIO-COAT	270	10	CHROME	3.82
15353-CHR	TWIN SLOT U BRACKET BIO-COAT	320	10	CHROME	4.03
15354-CHR	TWIN SLOT U BRACKET BIO-COAT	370	10	CHROME	5.25

bio-COat Antibacterial Coating

Twin Slot Bio Coat Uprights are degreased by phosphate dip and finished by polyester antibacterial powdercoating, making them suitable for a range of environments such as kitchens, garages, garden sheds and laboratories, the antibacterial coating also makes them resistant against bacteria, mould and fungus.

Flexible Compatibility

Need to expand upon your existing storage solution? Our Twin Slot Uprights and Brackets are compatible with most other Twin Slot systems, making it easy for you to incorporate our range into your existing system.

A Variety of Finishes and Sizes

Our Twin Slot Bio Coat Uprights are available in a vast range of different finishes, colours and sizes, offering practicality, flexibility and visual style. Our Twin Slot Bio Coat Uprights range includes Black, White, Silver and Chrome finishes - in sizes from 430mm to 1000mm. (Sizes available may vary by finish)

NOTE: Components within the STANDARD Twin Slot Shelving range are not compatible with components from the Antibacterial Twin Slot Shelving range.

All-in-One Kits

Everything you need in a box



All-in-One Kits

Transform your bedroom into a functional home office or expand upon your living room and kitchen storage with our all-in-one shelving kits.

Available in both single slot and twin slot bundles, our shelving kits come with everything you need to install a simple, adjustable shelving solution in a matter of minutes. With their fully modular design and sturdy metal build, our all-in-one shelving kits are versatile, robust and fit for use anywhere in your home or office.



Living Room Shelf Kit

2x Wood Shelves - White

Add an extra element of stylish storage to your living room, bedroom or anywhere else required.

Pack Includes: 2x Single Slot Uprights, 2x MelamineShelves, 4x Blade Brackets,

Fixings & assembly instructions.

SKU	Description	RRP
15321-WHTKIT	Living Room 2x Tier Max Kit	£35.00



Utility Shelf Kit

2x Metal Shelves - White

Increase your storage capacity, quickly and easily with this simple and effective shelving kit. Ideal for kitchens, pantries and utility rooms.

Pack Includes: 2x Single Slot Uprights, 2x Metal Shelves, 4x Blade Brackets,

Fixings & assembly instructions.

SKU	Description	RRP
15322-WHTKIT	Utility 2x Tier Max Kit	£43.00



Laundry Shelf Kit

2x Metal Wire Shelves & Clothes Rail - White

This Laundry room kit epitomises the versatility of the twin slot shelving system. It utilises a clothing rail - complemented by the highly practical two tier wire shelves win the pack.

Pack Includes: 2x Twin Slot Uprights, 2x Wire Metal Shelves, 4x Blade Brackets, 1x Clothes Rail, Fixings & assembly instructions.

SKU	Description	RRP
15324-WHTKIT	Laundry 2x Tier & Clothing Rail Max Kit	£68.00



Home Office Shelf Kit

3x Wood Shelves - White

Ideal for transforming your space into a home office with a minimum of time, money and space investment.

Pack Includes: 2x Single Slot Uprights, 3x Melamine Shelves, 6x Blade Brackets,

1x Book End, Fixings & assembly instructions.

SKU	Description	RRP
15323-WHTKIT	Home Office 3x Tier Max Kit	£86.00

Boltless Shelving

Heavy duty, robust and made to last



Our Garage Racking is sturdy, robust and versatile and is ideal for use in a large variety of environments, from sheds, utility rooms, garages and workshops to even offices and home environments. For a fast and easy setup process, our RB Boss Garage Storage Units are completely boltless, meaning you can have your brand new storage solution setup within minutes and not have to worry about all the different tools and small parts that typically come with the assembly process of similar units.

Our RB Boss Garage Shelving Units are available in a wide variety of shapes and sizes - with both Powdercoated and Galvanised Steel options available in 4 and 5 tier units, and dependable 2 tier workstations to complement the range.













- Boltless Shelving kits to organise your Office, Shed or Garage to create extra storage
- Fast, Easy and Hassle free assembly
- Weight Loadings from 175 to 800 kgs
- Successfully listed and being sold through major retailers since 2016
- Highly competitive pricing
- Trusted brand and product from a UK based Distributor





			100				
SKU	Unit Type	Size (mm)	Levels	MDF Thickness	Weight per Shelf*	Finish	RRP (£)
13497	Boltless Shelving Unit	1600x750x350	4	4mm	175 kgs	Red/Black	73.00
13498	Boltless Shelving Unit	1600x750x350	4	4mm	175 kgs	Galanised	66.00
13499	Boltless Shelving Unit	1800x900x300	5	5mm	250 kgs	Red/Black	133.00
13500	Boltless Shelving Unit	1800x900x400	5	5mm	250 kgs	Red/Black	139.00
13501	Boltless Shelving Unit	1800x1600x600	5	6mm	250 kgs	Red/Black	266.00
13503	Boltless Shelving Unit	1800x900x400	4	6.8mm	300 kgs	Red/Black	133.00
13504	Boltless Shelving Unit	1800x1600x600	4	6.8mm	300 kgs	Red/Black	254.00
13505	Boltless Shelving Unit	1800x900x300	5	5mm	250 kgs	Galvanised	121.00
13506	Boltless Shelving Unit	1800x900x400	5	5mm	250 kgs	Galvanised	133.00
13507	Boltless Shelving Unit	1800x1600x600	5	6mm	250 kgs	Galvanised	260.00
13509	Boltless Shelving Unit	1800x900x400	4	6.8mm	300 kgs	Galvanised	121.00
13510	Boltless Shelving Unit	1800x1600x600	4	6.8mm	300 kgs	Galvanised	242.00
13511	Boltless Shelving Unit	1800x900x300	4	8mm	500 kgs	Red/Black	182.00
13513	Boltless Shelving Unit	1800x1600x600	4	8mm	500 kgs	Red/Black	303.00
13528	Boltless Workstation	900x900x600	2	6.8mm	800 kgs	Red/Black	206.00

* Weight load capacity is based on a UDL = Uniformly Distributed Load - Per Shelf



FASTLOK Boltless Shelving

Heavy duty, fast to build and made to last

The RB Boss FastLok Rivet Assembly System ensures fast, easy and hassle-free assembly. Simply select the components you wish to assemble, position the rivets at the top of the corresponding keyholes and push the riveted component downwards into place and secure it with a mallet.

You can build a sturdy and dependable garage shelving unit in under 10 minutes!





- Boltless Shelving kit to organise your Garage, Shed, Back Office, Filing Room or Utility Room and create extra storage
- Fast, Easy and Hassle free assembly in under10 minutes
- Weight Loadings from 175 to 500 kgs
- Superior Build and Lock system
- Highly competitive pricing
- Trusted brand and product from a UK based Distributor
- Dropshipped in flatpack



SKU	Unit Type	Size (mm)	Levels	MDF Thickness	Weight per Shelf*	Finish	RRP (£)
13697	FastLok Shelving Unit	1600x750x350	4	4mm	175Kg	Red/Black	78.00
13698	FastLok Shelving Unit	1600x750x350	4	4mm	175Kg	Galvanised	73.00
13699	FastLok Shelving Unit	1800x900x300	5	5mm	250 kgs	Red/Black	145.00
13605	FastLok Shelving Unit	1800x900x300	5	5mm	250 kgs	Galvanised	133.00
13600	FastLok Shelving Unit	1800x900x400	5	5mm	250 kgs	Red/Black	151.00
13606	FastLok Shelving Unit	1800x900x400	5	5mm	250 kgs	Galvanised	145.00
13601	FastLok Shelving Unit	1800x1600x600	5	6mm	250 kgs	Red/Black	278.00
13607	FastLok Shelving Unit	1800x1600x600	5	6mm	250 kgs	Galvanised	272.00
13603	FastLok Shelving Unit	1800x900x400	4	6.8mm	300 kgs	Red/Black	145.00
13609	FastLok Shelving Unit	1800x900x400	4	6.8mm	300 kgs	Galvanised	133.00
13604	FastLok Shelving Unit	1800x1600x600	4	6.8mm	300 kgs	Red/Black	266.00
13610	FastLok Shelving Unit	1800x1600x600	4	6.8mm	300 kgs	Galvanised	254.00
13611	FastLok Shelving Unit	1800x900x300	4	8mm	500 kgs	Red/Black	194.00
13613	FastLok Shelving Unit	1800x1600x600	4	8mm	500 kgs	Red/Black	315.00
13628	FastLok Workstation	900x900x600	2	9mm chipboard	600 kgs	Red/Black	114.00

* Weight load capacity is based on a UDL = Uniformly Distributed Load - Per Shelf







Outdoor Wire Mesh Shelving

Boltless and Robust All-Weather Units



- Fully galvanised wire mesh shelf units for storage and organisation of your garage, shed, utility room and garden
- Fast, Easy and Hassle free assembly in under 10 minutes
- Weight Loadings from 175 to 200 kgs
- Electrowelded wire mesh construction with anti-cut edges
- Highly competitive pricing
- Trusted brand and product from a UK based distributor
- Delivered in flatpack



FIRE PROOF



RESISTAN



ANTI CORROSION







Galvanised metal wire mesh shelves utilise our FastLok Boltless Assembly System to offer this range of RB Boss Outdoor Wire Mesh Shelving, which is durable, versatile and built to withstand the elements.

The galvanised metal construction of our Outdoor Units offers rust resistance and corrosion, to ensure integrity when used in the most extreme of conditions and in a large variety of environments such as salty coastal areas with high humidity.

SKU	Unit Type	Size (mm)	Levels	Weight per Shelf*	Finish	RRP (£)
13798	Outdoor Boltless Wire Mesh Unit	1600x750x350	4	175 Kg	Powdercoated	80.00
13797	Outdoor Boltless Wire Mesh Unit	1600x750x350	4	175 kg	Galvanised	85.00
13794	Outdoor Boltless Wire Mesh Unit	1800x900x450	5	200 kg	Powdercoated	99.00
13795	Outdoor Boltless Wire Mesh Unit	1800x900x450	5	200 kg	Galvanised	109.00

Decorative Shelf Brackets



Our Decorative Shelf Brackets offer a traditional and contemporary shelving bracket solution that can be combined with almost any shelf board to provide a stylish yet functional storage solution for your home or office. Our Decorative Shelving Bracket range consists of Arc Brackets, Step Brackets, Cove Brackets and many more in Black, Brushed Brass, Silver, Chrome and White scratch resistant powder coated finishes.

All of our brackets and storage systems are nationally distributed and are held by leading retailers.







Decorative Shelf Brackets



This traditional and contemporary arc shelf bracket can be combined with any shelf board to create a traditional cottage style wall shelf

Arc Bracket		SKU	Finish	Size	Units per Pack	Unit RRP (£)
	10920-00000	WHITE	230x180mm	4	5.12	
		10920-00001	SILVER	230x180mm	4	5.12
		10920-00002	BLACK	230x180mm	4	5.12
- 1	5 5 5	10920-00003	BRUSHED BRASS	230x180mm	4	4.36

This timeless and stylish cove shelf bracket can be used with any wooden shelf board to create a traditional cottage style wall shelf

Cove Bracket		SKU	Finish	Size	Units per Pack	Unit RRP (£)
DIE		10921-00000	CHROME PLATED	180x180mm	4	7.69
		10921-00001	SILVER	180x180mm	4	5.12
		10921-00002	WHITE	180x180mm	4	5.12
		10921-00003	BLACK	180x180mm	4	5.12
		10921-00004	BRUSHED BRASS	180x180mm	4	4.36

This traditional and contemporary step shelf bracket can be combined with any shelf board to create a traditional cottage style wall shelf

中阳阳阳	10922-00000	WHITE	230x180mm	4	5.12	
		10922-00002	BLACK	230x180mm	4	5.12
	10922-00001	SILVER	230x180mm	4	5.12	
P .		10922-00004	BRUSHED BRASS	230x180mm	4	4.36

Our **ornamental scroll bracket** range provides a decorative and dependable bracket solution to requirements of both domestic indoor and garden settings with a timeless and classic design

Ornamental Scroll Bracket		SKU	Finish	Size	Units per Pack	Unit RRP (£)
00		4671-0115-1	WHITE	4x4	10	2.39
	100	4671-0115-2	BLACK	4x4	10	2.39
	100	4671-0115-55	GRANITE	4x4	10	2.39
6		4671-0155-1	WHITE	6x6	10	2.46
O A STATE OF THE S	Ø	4671-0155-2	BLACK	6x6	10	2.46
ASSESS NO.	6	4671-0155-55	GRANITE	6x6	10	2.46
		4671-0205-1	WHITE	8x8	10	2.68
	700	4671-0205-2	BLACK	8x8	10	2.68
		4671-0205-55	GRANITE	8x8	10	2.68
6	/	4671-0250-1	WHITE	10x10	10	3.04
	β	4671-0250-2	BLACK	10x10	10	3.04
O	o	4671-0250-55	GRANITE	10x10	10	3.04

Functional Shelf Brackets



RB UK has been supplying brackets to customers for over 30 years.

Supplied for you in a number of sizes and designed specifically for heavy loads; this is a comprehensive, high performance range of brackets created to perform with style and reliability. RB UK manufactures and supplies a wide variety of functional brackets designed for all practical applications.

All of our brackets and storage systems are nationally distributed and are stocked by leading retailers.







Functional Shelf Brackets



Folding brackets - ideal for use with wooden boards to make a breakfast bar/laptop desk or workstation - ideal where space is limited

Folding Bracket			SKU	Finish	Size	Units per Pack	Unit RRP (£)
			00152300Z*	ZINC PLATED	300mm	2	15.38
		1	00152400Z*	ZINC PLATED	400mm	2	18.59
		10905-00000	WHITE	280mm	20	7.04	
		10905-00002	WHITE	380mm	20	8.97	

^{*}These are 3 position folding brackets. The other two SKUs are 2 position brackets which lock in the up or down position.

Industrial Brackets - contemporary loadbearing brackets for the heavier jobs around the home, garage and workplace

Industrial Bracket		SKU	Finish	Size	Units per Pack	Unit RRP (£)
		5341-0300-1	WHITE	295x210mm	10	5.76
		5341-0400-1	WHITE	395x270mm	10	7.69
		5341-0500-1	WHITE	495x330mm	10	8.97

Hi-load Brackets - sturdy and reliable loadbearing brackets for use in the home, garage and workplace

Hi-Load Mitred Bracket	SKU	Finish	Size	Units per Pack	Unit RRP (£)
	5312-0200-1	WHITE	8x8"	10	4.48
	5312-0250-1	WHITE	10x10"	10	5.76
	5312-0300-1	WHITE	12x12"	10	6.40
	5312-0350-1	WHITE	14x14"	10	7.04

Steel Cantilever Brackets - strong and dependable load bearing brackets for use in the home, garage and workplace

Steel Cantilever Bracket	SKU	Finish	Size	Units per Pack	Unit RRP (£)
/ 6	10908-00000	WHITE	120x80mm	10	1.16
	10908-00005	WHITE	170x120mm	10	1.54
	10908-00010	WHITE	220x155mm	10	1.93
	10908-00015	WHITE	270x190mm	10	2.70

Create low-cost but sturdy shelving solutions with our dependable **London brackets**. This metal shelf bracket is a functional classic and is made of sturdy sheet metal finished with plush powder coating.




Did you know that we also supply shopfittings?



- Our 50mm pitch shelving system is compatible with all other 50mm pitch systems across the UK
- High quality product used by a number of retailers and shopfitters
- Superior powdercoated finish available in any RAL colour
- Manufactured to a high standard with highly competitive pricing
- We also offer a wide range of dispay units, fittings and accessories
- Please contact william.richards@rbuk.co.uk for all enquiries











www.rbuk.co.uk

SHELVING&STORAGE**2023**



FURNITURE 2023