

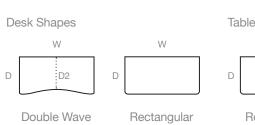
SIAZUA C

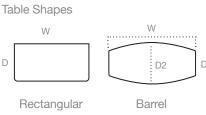




Features & Details

- Retro design styling with a modern twist.
- Choice of configurations to create individual workspaces.
- Coordinating pedestals to complement the angled leg frame design.
- Cable management available.
- 25mm worksurfaces.







DESK SPECIFICATION

- 25mm desk top made from grade E1 melamine faced high density particle board.
- Metal frame with 1.5mm wall thickness.
- 18mm wooden modesty panel.
- Scallop design at the back of the worksurface and top of the modesty panel provides easy access to cable management.
- Cable management trays can be purchased separately.
- Optional return can be positioned beneath desk surface.

TABLE SPECIFICATION

 25mm table top made from grade E1 melamine faced high density particle board.

PEDESTAL SPECIFICATION

- 25mm top and base, all other panels 18mm.
- Integral central locking, 2 keys are supplied.
- Height levelling feet / castors are supplied.

Pedestal Finishes

Pedestal are available in white with a choice of wood finish on drawer fronts, desk high units also include matching top as well as drawer fronts.



QUICK SHIP

Not available

Wood finishes are heat, stain and scratch resistant when used for their intended purposes.

Please add the metal and wood suffix to your code when ordering eg: ASRE16AF**WBI**

GROUP A

Metal Finishes



W White

BI Birch

Wood Finishes





WA Walnut

NN Natural Nebraska Oak



BE Beech

WH White

MA Maple

LO Light Oak GN Grey Nebraska Oa

AvailableNot Available

DOUBLE WAVE DESK



W x D x D2 x H (mm)	Code	QS	Grp A
1200 x 800 x 600 x 740	ASDW12AF	0	•
1400 x 800 x 600 x 740	ASDW14AF	0	•
1600 x 800 x 600 x 740	ASDW16AF	0	•
1800 x 800 x 600 x 740	ASDW18AF	0	•

RECTANGULAR DESK



W x D x H (mm)	Code	QS	Grp A
1200 x 800 x 740	ASRE12AF	0	•
1400 x 800 x 740	ASRE14AF	0	•
1600 x 800 x 740	ASRE16AF	0	•
1800 x 800 x 740	ASRE18AF	0	•

RETURN DESK



W x D x H (mm)	Code	QS	Grp A
1000 x 600 x 708	ASDR10AF	0	•
1200 x 600 x 708	ASDR12AF	0	•

CABLE TRAYS



W x D x H (mm)	Description	Code	QS	Grp A
600 x 107 x 60	Fits 1200mm desk	ASCTRAY12	0	•
800 x 107 x 60	Fits 1400mm desk	ASCTRAY14	0	•
1000 x 107 x 60	Fits 1600mm desk	ASCTRAY16	0	•
1200 x 107 x 60	Fits 1800mm desk	ASCTRAY18	0	•

PEDESTALS



Mobile 2 Drawer



Mobile 3 Drawer



Under Desk 2 Drawer



Under Desk 3 Drawer



Desk High 2 Drawer



Desk High 3 Drawer

Pedestals	W x D x H (mm)	QS	Grp A	2 Drawer	3 Drawer
Mobile	400 x 685 x 598	0	•	ASMP68D2	ASMP68D3
Under Desk*	403 x 685 x 709	0	•	ASUP68D2	ASUP68D3
Desk High	403 x 800 x 740	0	•	ASDP80D2	ASDP80D3

^{*}Please note the under desk pedestal will protrude if placed under a double wave desk. Please ask for details.

QS: Quick Ship | GROUP A: Subject to a longer lead time.

AvailableNot Available



ACTIVE PEDESTAL



Pedestal with Silver Handle	W x D x H (mm)	Code	QS	Grp A
2 Drawer	400 x 600 x 580	AVMP60D2	0	•
3 Drawer	400 x 600 x 580	AVMP60D3	0	•

Full details see pages 208-210. Cushion sold separately.

ACTIVE CADDY



Caddy with Silver Handle	W x D x H (mm)	Code	QS	Grp A
With Doors	800 x 400 x 580	AVMC80SD	0	•
Without Doors	800 x 400 x 580	AVMC80ND	0	•

Full details see pages 208-210. Cushion sold separately.

ACTIVE CUSHION





Pedestal Cushion Caddy Cushion

Cushion	W x D x H (mm)	Code	Group 1	Group 2	Group 3	Group 4	Group 5+
Pedestal	400 x 600 x 30	AVMPCU60G					
Caddy	400 x 400 x 30	AVMCCU80G					

Full details see pages 208-210. For fabric options see page 254-259.

RECTANGULAR MEETING TABLE



BARREL	
MEETING	TABLE



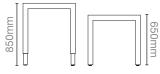
W x D x H (mm)	Code	QS Grp A
1200 x 800 x 740	ASAB12AF	o •
1600 x 800 x 740	ASAB16AF	o •
1800 x 800 x 740	ASAB18AF	o •

W x D x D2 x H (mm)	Code	QS	Grp A	
2500 x 800 x 1000 x 740	ASAB25AF	0	•	



Features & Details

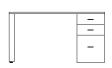
- Distinctive modern look for contemporary interiors.
- Neat cable management to maintain design aesthetics.
- Height settable version.
- Versatility and choice in shapes and configurations.
- 25mm worksurfaces.





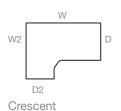


Goalpost frame

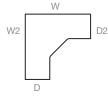


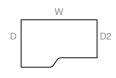
Goalpost frame with supporting pedestal

DESK SHAPES

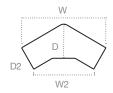


(Left hand shown)









Universal Crescent

Wave (Left hand shown)

Rectangular

Delta

SPECIFICATION

- Floating desktop design made from 25mm grade E1 melamine faced high density particle board.
- A strong goalpost frame provides stability.
- A straight modesty panel is available to purchase separately for goalpost frames.
- Pedestal supporting desks include a distinctive, and curved design with a colour contrast finish creating an attractive feature for freestanding configurations.

CABLE PORTS

All desks feature two white round cable ports. Two round cable ports are built into the supporting and 800mm desk high pedestals as part of the cable management system.

CABLE MANAGEMENT

Cable management trays are available separately.

PEDESTAL SPECIFICATION

- 25mm top and drawer fronts with an 18mm unit.
- Silver bar handles.
- Mobile under desk pedestals have castors as standard.
- Desk high pedestals have height levelling feet as standard.
- Pedestal supporting desks and 800mm desk high pedestals feature twin cable ports and a 'hidden' back panel for neat cable management.

'Hidden' back panel is ideal for neat and tidy cable management.

QUICK SHIP

Not available

Wood finishes are heat, stain and scratch resistant when used for their intended purposes.

Please add the metal and wood suffix to your code when ordering eg: DUCR16SFLWBI

GROUP A

Metal Finishes





S Silver

W White

Wood Finishes









BI Birch

MA Maple

WA Walnut

NN Natural Nebraska Oak









BE Beech WH White

LO Light Oak GN Grey Nebraska Oak

GOALPOST & HEIGHT SELECTABLE FRAME

CRESCENT DESK



Left hand shown

W x W2 x D x D2 x H (mm)	QS	Grp A	Standard Frame	Height Selectable
1600 x 1200 x 800 x 600 x 740	LH o	•	DUCR16SFL	DUCR16HSL
1800 x 1200 x 800 x 600 x 740	LH o	•	DUCR18SFL	DUCR18HSL
1600 x 1200 x 800 x 600 x 740	RH o	•	DUCR16SFR	DUCR16HSR
1800 x 1200 x 800 x 600 x 740	RH o	•	DUCR18SFR	DUCR18HSR

UNIVERSAL CRESCENT DESK



W x W2 x D x D2 x H (mm)	QS	Grp A	Standard Frame	Height Selectable
1400 x 1400 x 600 x 600 x 740	0	•	DUUC14SF	DUUC14HS
1600 x 1600 x 600 x 600 x 740	0	•	DUUC16SF	DUUC16HS

WAVE DESK



Left hand shown

W x D x D2 x H (mm)		QS	Grp A	Standard Frame	Height Selectable
1400 x 1000 x 800 x 740	LH	0	•	DUWV14SFL	DUWV14HSL
1600 x 1000 x 800 x 740	LH	0	•	DUWV16SFL	DUWV16HSL
1800 x 1000 x 800 x 740	LH	0	•	DUWV18SFL	DUWV18HSL
1400 x 1000 x 800 x 740	RH	0	•	DUWV14SFR	DUWV14HSR
1600 x 1000 x 800 x 740	RH	0	•	DUWV16SFR	DUWV16HSR
1800 x 1000 x 800 x 740	RH	0	•	DUWV18SFR	DUWV18HSR

Duty height selectable frames offer height adjustment from 650mm – 850mm



RECTANGULAR DESK



W x D x H (mm)	QS	Grp A	Standard Frame	Height Selectable
600 Deep				
1000 x 600 x 740	0	•	DURS10SF	DURS10HS
1200 x 600 x 740	0	•	DURS12SF	DURS12HS
800 Deep				
1200 x 800 x 740	0	•	DURE12SF	DURE12HS
1400 x 800 x 740	0	•	DURE14SF	DURE14HS
1600 x 800 x 740	0	•	DURE16SF	DURE16HS
1800 x 800 x 740	0	•	DURE18SF	DURE18HS

DELTA DESK



W x W2 x D x D2 x H (mm)	QS	Grp A	Standard Frame	Height Selectable
2079 x 1477 x 830 x 600 x 740	0	•	DUDL12SF	DUDL12HS

SUPPORTING PEDESTAL, WITHOUT MODESTY

WAVE DESK



Left hand shown

W x D x D2 x H (mm)		QS	Grp A	2 Drawer	3 Drawer
1400 x 1000 x 800 x 740	LH	0	•	DUWV14PSL2	DUWV14PSL3
1600 x 1000 x 800 x 740	LH	0	•	DUWV16PSL2	DUWV16PSL3
1800 x 1000 x 800 x 740	LH	0	•	DUWV18PSL2	DUWV18PSL3
1400 x 1000 x 800 x 740	RH	0	•	DUWV14PSR2	DUWV14PSR3
1600 x 1000 x 800 x 740	RH	0	•	DUWV16PSR2	DUWV16PSR3
1800 x 1000 x 800 x 740	RH	0	•	DUWV18PSR2	DUWV18PSR3

RECTANGULAR DESK



Left hand shown

W x D x H (mm)		QS	Grp A	2 Drawer	3 Drawer
1400 x 800 x 740	LH	0	•	DURE14PSL2	DURE14PSL3
1600 x 800 x 740	LH	0	•	DURE16PSL2	DURE16PSL3
1800 x 800 x 740	LH	0	•	DURE18PSL2	DURE18PSL3
1400 x 800 x 740	RH	0	•	DURE14PSR2	DURE14PSR3
1600 x 800 x 740	RH	0	•	DURE16PSR2	DURE16PSR3
1800 x 800 x 740	RH	0	•	DURE18PSR2	DURE18PSR3

SUPPORTING PEDESTAL, WITH MODESTY

WAVE DESK



Left hand shown

W x D x D2 x H (mm)		QS	Grp A	2 Drawer	3 Drawer
1400 x 1000 x 800 x 740	LH	0	•	DUWV14PSML2	DUWV14PSML3
1600 x 1000 x 800 x 740	LH	0	•	DUWV16PSML2	DUWV16PSML3
1800 x 1000 x 800 x 740	LH	0	•	DUWV18PSML2	DUWV18PSML3
1400 x 1000 x 800 x 740	RH	0	•	DUWV14PSMR2	DUWV14PSMR3
1600 x 1000 x 800 x 740	RH	0	•	DUWV16PSMR2	DUWV16PSMR3
1800 x 1000 x 800 x 740	RH	0	•	DUWV18PSMR2	DUWV18PSMR3

RECTANGULAR **DESK**



W x D x H (mm)		QS	Grp A	2 Drawer	3 Drawer
1400 x 800 x 740	LH	0	•	DURE14PSML2	DURE14PSML3
1600 x 800 x 740	LH	0	•	DURE16PSML2	DURE16PSML3
1800 x 800 x 740	LH	0	•	DURE18PSML2	DURE18PSML3
1400 x 800 x 740	RH	0	•	DURE14PSMR2	DURE14PSMR3
1600 x 800 x 740	RH	0	•	DURE16PSMR2	DURE16PSMR3
1800 x 800 x 740	RH	0	•	DURE18PSMR2	DURE18PSMR3

PEDESTALS



Mobile Under Desk 2 Drawer



Mobile Under Desk 3 Drawer



Desk High 600 Deep 2 Drawer



Desk High 600 Deep 3 Drawer



2 Drawer



Desk High 800 Deep Desk High 800 Deep 3 Drawer

Pedestal	W x D x H (mm)	2 Drawer	3 Drawer	QS	Grp A	
Desk High 600 D	398 x 600 x 740	DUDP60D2	DUDP60D3	0	•	
Desk High 800 D	398 x 800 x 740	DUDP80D2	DUDP80D3	0	•	
Mobile Under Desk	398 x 600 x 675	DUMP60D2	DUMP60D3	0	•	

Mobile under desk pedestals have castors as standard. Desk high pedestals have height levelling feet as standard.



ACTIVE PEDESTAL



Pedestal with Silver Handle	W x D x H (mm)	Code	QS	Grp A
2 Drawer	400 x 600 x 580	AVMP60D2	0	•
3 Drawer	400 x 600 x 580	AVMP60D3	0	•

Full details see pages 208-210. Cushion sold separately.

ACTIVE CADDY



Caddy with Silver Handle	W x D x H (mm)	Code	QS	Grp A
With Doors	800 x 400 x 580	AVMC80SD	0	•
Without Doors	800 x 400 x 580	AVMC80ND	0	•

Full details see pages 208-210. Cushion sold separately.

ACTIVE CUSHION



Cushion	W x D x H (mm)	Code	Group 1	Group 2	Group 3	Group 4	Group 5+
Pedestal	400 x 600 x 30	AVMPCU60G					
Caddy	400 x 400 x 30	AVMCCU80G					

Full details see pages 208-210. For fabric options see page 254-259.

MEETING POINTS

Duty D-End meeting points create additional workspace for impromptu meetings and collaborative working.



Meeting Point	W x D x H (mm)		Code	QS	Grp A
D-End	800 x 800 x 740	Fits to 1 x 800mm desk	DUMD80	0	•
D-End	1200 x 600 x 740	Fits to 2 x 600mm desk	DUMD12	0	•
D-End	1600 x 600 x 740	Fits to 2 x 800mm desk	DUMD16	0	•

Please note: Meeting points for pedestal supporting desks will require a different bracket. Please contact our Customer Services team for enquiries.

QS: Quick Ship | GROUP A: Subject to a longer lead time.

AvailableNot Available

MODESTY PANEL



2 modesty panels are required for crescent and universal crescent desks.

Width (mm)	Code	QS	Grp A
Crescent, Universal Crescent, Wave & Rectangular Desks			
800 (Width)	DU80SM	0	•
1000 (Width)	DU10SM	0	•
1200 (Width)	DU12SM	0	•
1400 (Width)	DU14SM	0	•
1600 (Width)	DU16SM	0	•
1800 (Width)	DU18SM	0	•
Delta Desk			
1200 (Width)	DU12DM	0	•

Please note: Modesty panels are not available for height selectable frames.

CABLE TRAYS





W x D x H (mm)	Description	White	Silver	QS	Grp A
363 x 124 x 62	Fits 1000mm Desk	DUCTRAY10W	DUCTRAY10S	0	•
563 x 124 x 62	Fits 1200mm Desk	DUCTRAY12W	DUCTRAY12S	0	•
763 x 124 x 62	Fits 1400mm Desk	DUCTRAY14W	DUCTRAY14S	0	•
963 x 124 x 62	Fits 1600mm Desk	DUCTRAY16W	DUCTRAY16S	0	•
1163 x 124 x 62	Fits 1800mm Desk	DUCTRAY18W	DUCTRAY18S	0	•

Please note: Cable trays only fit to desks fitted with a modesty panel.

MAGNETIC CABLE RISER



A magnetic cable riser is available for desks in the Duty range for quick, effective cable management.

Description	White	Silver	QS	Grp A
Magnetic Cable Riser	DUCAW	DUCAS	0	•





AvailableNot Available

DUTY STANDARD SCREENS

Compatible with Duty goalpost and goalpost height selectable frames.

Standard screens are available in a choice of 4 standard fabric colours. Screens include a silver/grey edging strip (other colours available on request).

Standard fabrics



Please add the colour suffix to your code when ordering eg: SCDS8R**BK**



W x H (mm)	Description	Rectangular	Wave	Curve	QS	Grp A
600 x 380	Fits to 600mm wide desk return	SCDS60R	SCDS60W	SCDS60A	0	•
800 x 380	Fits to 800mm wide desk return	SCDS80R	SCDS80W	SCDS80A	0	•
1000 x 380	Fits to 1000mm wide desk or desk return	SCDS10R	SCDS10W	SCDS10A	0	•
1200 x 380	Fits to 1200mm wide desk or desk return	SCDS12R	SCDS12W	SCDS12A	0	•
1400 x 380	Fits to 1400mm wide desk	SCDS14R	SCDS14W	SCDS14A	0	•
1600 x 380	Fits to 1600mm wide desk	SCDS16R	SCDS16W	SCDS16A	0	•
1800 x 380	Fits to 1800mm wide desk	SCDS18R	SCDS18W	SCDS18A	0	•

Alternative colours are available from the Camira Cara, Carlow or Lucia range.

Fabrics: Group 1 fabrics from the Camira Cara or Carlow range. Group 2 fabrics from the Camira Lucia range.



For more colour options visit www.camirafabrics.com/contract

Please add the Camira fabric code to your code when ordering.

W x H (mm)	Description	Rectangular Grp 1	Wave Grp 1	Curve Grp 1	QS	Grp A
600 x 380	Fits to 600mm wide desk return	SCDS60RG1	SCDS60WG1	SCDS60AG1	0	•
800 x 380	Fits to 800mm wide desk return	SCDS80RG1	SCDS80WG1	SCDS80AG1	0	•
1000 x 380	Fits to 1000mm wide desk or desk return	SCDS10RG1	SCDS10WG1	SCDS10AG1	0	•
1200 x 380	Fits to 1200mm wide desk or desk return	SCDS12RG1	SCDS12WG1	SCDS12AG1	0	•
1400 x 380	Fits to 1400mm wide desk	SCDS14RG1	SCDS14WG1	SCDS14AG1	0	•
1600 x 380	Fits to 1600mm wide desk	SCDS16RG1	SCDS16WG1	SCDS16AG1	0	•
1800 x 380	Fits to 1800mm wide desk	SCDS18RG1	SCDS18WG1	SCDS18AG1	0	•
W x H (mm)	Description	Rectangular Grp 2	Wave Grp 2	Curve Grp 2	QS	Grp A
W x H (mm) 600 x 380	Description Fits to 600mm wide desk return	Rectangular Grp 2 SCDS60RG2	Wave Grp 2 SCDS60WG2	Curve Grp 2 SCDS60AG2	QS o	Grp A
, ,	•					
600 x 380	Fits to 600mm wide desk return	SCDS60RG2	SCDS60WG2	SCDS60AG2	0	•
600 x 380 800 x 380	Fits to 600mm wide desk return Fits to 800mm wide desk return	SCDS60RG2 SCDS80RG2	SCDS60WG2 SCDS80WG2	SCDS60AG2 SCDS80AG2	0	•
600 x 380 800 x 380 1000 x 380	Fits to 600mm wide desk return Fits to 800mm wide desk return Fits to 1000mm wide desk or desk return	SCDS60RG2 SCDS80RG2 SCDS10RG2	SCDS60WG2 SCDS80WG2 SCDS10WG2	SCDS60AG2 SCDS80AG2 SCDS10AG2	0 0	•
600 x 380 800 x 380 1000 x 380 1200 x 380	Fits to 600mm wide desk return Fits to 800mm wide desk return Fits to 1000mm wide desk or desk return Fits to 1200mm wide desk or desk return	SCDS60RG2 SCDS80RG2 SCDS10RG2 SCDS12RG2	SCDS60WG2 SCDS80WG2 SCDS10WG2 SCDS12WG2	SCDS60AG2 SCDS80AG2 SCDS10AG2 SCDS12AG2	0 0 0	•

DUTY STANDARD SCREENS

Compatible with Duty supporting pedestal frame.

Standard screens are available in a choice of 4 standard fabric colours. Screens include a silver/grey edging strip (other colours available on request).

Standard fabrics



Please add the colour suffix to your code when ordering eg: SCDS8R**BK**



W x H (mm)	Description	Rectangular	Wave	Curve	QS	Grp A	
1400 x 380	Fits to 1400mm wide desk	SCDP14R	SCDP14W	SCDP14A	0	•	
1600 x 380	Fits to 1600mm wide desk	SCDP16R	SCDP16W	SCDP16A	0	•	
1800 x 380	Fits to 1800mm wide desk	SCDP18R	SCDP18W	SCDP18A	0	•	

Alternative colours are available from the Camira Cara, Carlow or Lucia range.

Fabrics: Group 1 fabrics from the Camira Cara or Carlow range. Group 2 fabrics from the Camira Lucia range.



Please add the Camira fabric code to your code when ordering.

W x H (mm)	Description	Rectangular	Wave	Curve	QS	Grp A
Group 1 Fabrics						
1400 x 380	Fits to 1400mm wide desk	SCDP14RG1	SCDP14WG1	SCDP14AG1	0	•
1600 x 380	Fits to 1600mm wide desk	SCDP16RG1	SCDP16WG1	SCDP16AG1	0	•
1800 x 380	Fits to 1800mm wide desk	SCDP18RG1	SCDP18WG1	SCDP18AG1	0	•
Group 2 Fabrics						
1400 x 380	Fits to 1400mm wide desk	SCDP14RG2	SCDP14WG2	SCDP14AG2	0	•
1600 x 380	Fits to 1600mm wide desk	SCDP16RG2	SCDP16WG2	SCDP16AG2	0	•
1800 x 380	Fits to 1800mm wide desk	SCDP18RG2	SCDP18WG2	SCDP18AG2	0	•

DUTY EXECUTIVE SCREENS

Executive screens are available in a variety of fabric choices, with an option of (S) silver or (W) white toolrail and matching trim.

Fabrics: Group 1 fabrics from the Camira Cara or Carlow range. Group 2 fabrics from the Camira Lucia range.



For more colour options visit www.camirafabrics.com/contract

Please add the Camira fabric code to your code when ordering. To select your toolrail and trim add either **S** Silver or **W** White.

SINGLE / TRIPLE TOOLRAIL





W x H (mm)	Description	QS	Grp A	Single Group 1	Single Group 2	Triple Group 1	Triple Group 2
600 x 380	Fits 600mm wide desk return	0	•	SCDS3T36G1	SCDS3T36G2	SCDS3TR36G1	SCDS3TR36G2
800 x 380	Fits 800mm wide desk return	0	•	SCDS3T38G1	SCDS3T38G2	SCDS3TR38G1	SCDS3TR38G2
1000 x 380	Fits 1000mm wide desk or desk return	0	•	SCDS3T310G1	SCDS3T310G2	SCDS3TR310G1	SCDS3TR310G2
1200 x 380	Fits 1200mm wide desk	0	•	SCDS3T312G1	SCDS3T312G2	SCDS3TR312G1	SCDS3TR312G2
1400 x 380	Fits 1400mm wide desk	0	•	SCDS3T314G1	SCDS3T314G2	SCDS3TR314G1	SCDS3TR314G2
1600 x 380	Fits 1600mm wide desk	0	•	SCDS3T316G1	SCDS3T316G2	SCDS3TR316G1	SCDS3TR316G2
1800 x 380	Fits 1800mm wide desk	0	•	SCDS3T318G1	SCDS3T318G2	SCDS3TR318G1	SCDS3TR318G2





Features & Details

Atmosphere Select offers flexibility and freedom to create a stylish, customised look. Uniquely, the leg frame includes a wooden infill detail to coordinate with the desk surface. A perfect choice for a distinguishing identity within the office environment.

- Unique design styling with wooden infill leg frame detail.
- Curved wood or patterned metal modesty panel.
- Choice of configurations and coordinating pedestals.
- 25mm panel ends and worksurfaces.
- Optional cable management.
- Integrated meeting tables.



DESK SPECIFICATION

- 25mm desk top and panel ends made from grade E1 melamine faced high density particle board.
- 18mm curved wood or patterned metal modesty panels.
- Bow fronted worksurface available.
- Round metal corner posts in Silver as standard, alternate choice available.
- Corner posts for metal modesty panels will be colour matched to the modesty panel.

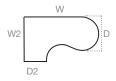
CABLE PORTS

All desks are supplied with two round, silver coloured cable ports.

CABLE MANAGEMENT

- Horizontal cable management trays are available to purchase separately.
- Cable trays can be mounted inside or outside of the modesty panel.

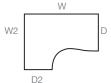
DESK SHAPES



Crescent Conference (Left hand shown)



Double Wave



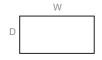
Crescent (Left hand shown)



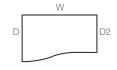
Double Wave Bow



Delta



Rectangular



Wave (Left hand shown)

QUICK SHIP

Not available

Wood finishes are heat, stain and scratch resistant when used for their intended purposes.

Please add the metal and wood suffix to your code when ordering eg: DUCR16SFLWBI

GROUP A

Wood Finishes



BI Birch



MA Maple



WA Walnut



NN Natural Nebraska Oak



S Silver



Metal Finishes

W White





LO Light Oak GN Grey Nebraska Oak

ATMOSPHERE SELECT

Available with a wide choice of configurations and shapes, Atmosphere Select desks and workstations can be specified with a curved 18mm wood modesty panel. Alternatively, for a contrasting 'twist', a patterned metal version is available.

The optional cable management trays can be mounted inside or outside of a modesty panel.

The Atmosphere Select range is part of the newly reimaged Atmosphere brand. Our inhouse design team has undertaken a review of the portfolio to introduce choice to reflect the corporate interior. Alternative finish combinations are available upon request.





Curved Modesty Metal Modesty

CRESCENT CONFERENCE



Left hand shown

W x D x D2 x H (mm) Wooden Mod	Left Hand	Right Hand	QS	Grp A
2000 x 1200 x 800 x 600 x 725	ATCC20ICML	ATCC20ICMR	0	•
2200 x 1200 x 800 x 600 x 725	ATCC22ICML	ATCC22ICMR	0	•



Left hand shown

W x D x D2 x H (mm) Metal Mod	Left Hand	Right Hand	QS	Grp A
2000 x 1200 x 800 x 600 x 725	ATCC20IMML	ATCC20IMMR	0	•
2200 x 1200 x 800 x 600 x 725	ATCC22IMML	ATCC22IMMR	0	•

CRESCENT



Left hand shown

W x D x D2 x H (mm) Wooden Mod	Left Hand	Right Hand	QS	Grp A
400 x 1200 x 800 x 600 x 725	ATCR14ICML	ATCR14ICMR	0	•
600 x 1200 x 800 x 600 x 725	ATCR16ICML	ATCR16ICMR	0	•
800 x 1200 x 800 x 600 x 725	ATCR18ICML	ATCR18ICMR	0	•

Left hand shown

W x D x D2 x H (mm) Metal Mod	Left Hand	Right Hand	QS	Grp A
1400 x 1200 x 800 x 600 x 725	ATCR14IMML	ATCR14IMMR	0	•
1600 x 1200 x 800 x 600 x 725	ATCR16IMML	ATCR16IMMR	0	•
1800 x 1200 x 800 x 600 x 725	ATCR18IMML	ATCR18IMMR	0	•

For Metal Modesty Panel options, please add the suffix code prior to the wood finish code. Silver – \mathbf{S} ; White – \mathbf{W} . E.g. ATCC20PMML \mathbf{S} (then the wood finish code).

DELTA



W x W2 x D x D2 x H (mm) Wooden Mod	Curved Mod	QS	Grp A	
2076 x 1279 x 1200 x 800 x 725	ATDL12ICM	0	•	



W x W2 x D x D2 x H (mm) Metal Mod	Metal Mod	QS	Grp A	
2076 x 1279 x 1200 x 800 x 725	ATDL12IMM	0	•	



DOUBLE WAVE



W x W2 x D x D2 x H (mm) Wooden Mod	Curved Mod	QS	Grp A
1600 x 875 x 725 x 725	ATDW16ICM	0	•
1800 x 875 x 725 x 725	ATDW18ICM	0	•



W x W2 x D x D2 x H (mm) Metal Mod	Metal Mod	QS	Grp A	
1600 x 875 x 725 x 725	ATDW16IMM	0	•	
1800 x 875 x 725 x 725	ATDW18IMM	0	•	

For Metal Modesty Panel options, please add the suffix code prior to the wood finish code. Silver – \mathbf{S} ; White – \mathbf{W} . E.g. ATCC20PMML \mathbf{S} (then the wood finish code).

DOUBLE WAVE BOW



W x W2 x D x D2 x H (mm) Wooden Mod	Curved Mod	QS	Grp A
1600 x 875 x 725 x 725	ATWB16ICM	0	•
1800 x 875 x 725 x 725	ATWB18ICM	0	•
2000 x 875 x 800 x 725	ATWB20ICM	0	•



W x W2 x D x D2 x H (mm) Metal Mod	Metal Mod	QS	Grp A	
1600 x 875 x 800 x 725	ATWB16IMM	0	•	
1800 x 875 x 800 x 725	ATWB18IMM	0	•	
2000 x 875 x 800 x 725	ATWB20IMM	0	•	





WAVE



Left hand shown



W x D x D2 x H (mm) Wooden Mod	Left Hand	Right Hand	QS	Grp A
600 Deep				
1200 x 800 x 600 x 725	ATSW12ICML	ATSW12ICMR	0	•
1400 x 800 x 600 x 725	ATSW14ICML	ATSW14ICMR	0	•
1600 x 800 x 600 x 725	ATSW16ICML	ATSW16ICMR	0	•
800 Deep				
1200 x 1000 x 800 x 725	ATWV12ICML	ATWV12ICMR	0	•
1400 x 1000 x 800 x 725	ATWV14ICML	ATWV14ICMR	0	•
1600 x 1000 x 800 x 725	ATWV16ICML	ATWV16ICMR	0	•
1800 x 1000 x 800 x 725	ATWV18ICML	ATWV18ICMR	0	•

W x D x D2 x H (mm) Metal Mod	Left Hand	Right Hand	QS	Grp A
600 Deep				
1200 x 800 x 600 x 725	ATSW12IMML	ATSW12IMMR	0	•
1400 x 800 x 600 x 725	ATSW14IMML	ATSW14IMMR	0	•
1600 x 800 x 600 x 725	ATSW16IMML	ATSW16IMMR	0	•
800 Deep				
1200 x 1000 x 800 x 725	ATWV12IMML	ATWV12IMMR	0	•
1400 x 1000 x 800 x 725	ATWV14IMML	ATWV14IMMR	0	•
1600 x 1000 x 800 x 725	ATWV16IMML	ATWV16IMMR	0	•
1800 x 1000 x 800 x 725	ATWV18IMML	ATWV18IMMR	0	•

RECTANGULAR







W x D x D2 x H (mm)	QS	Grp A	Wooden Mod	RRP Metal Mod
600 Deep				
800 x 600 x 725	0	•	ATRS80ICM	ATRS80IMM
1000 x 600 x 725	0	•	ATRS10ICM	ATRS10IMM
1200 x 600 x 725	0	•	ATRS12ICM	ATRS12IMM
1400 x 600 x 725	0	•	ATRS14ICM	ATRS14IMM
1600 x 600 x 725	0	•	ATRS16ICM	ATRS16IMM
1800 x 600 x 725	0	•	ATRS18ICM	ATRS18IMM
800 Deep				
800 x 800 x 725	0	•	ATRE80ICM	ATRE80IMM
1000 x 800 x 725	0	•	ATRE10ICM	ATRE10IMM
1200 x 800 x 725	0	•	ATRE12ICM	ATRE12IMM
1400 x 800 x 725	0	•	ATRE14ICM	ATRE14IMM
1600 x 800 x 725	0	•	ATRE16ICM	ATRE16IMM
1800 x 800 x 725	0	•	ATRE18ICM	ATRE18IMM



PEDESTALS





Mobile Conversion Kit

Mobile Conversion Kit



Mobile 3 Drawer



Under Desk 3 Drawer

Description

Converts desk high pedestal to mobile



Under Desk 4 Drawer



Narrow Under Desk, 3 Drawer



Desk High 3 Drawer



Desk High 4 Drawer

Grp A

Pedestal	W x D x H (mm)	2 Drawer	3 Drawer	4 Drawer	QS	Grp A
Mobile	430 x 600 x 545	ATMP60D2	ATMP60D3	-	0	•
Under Desk	430 x 600 x 665	-	ATUP60D3	ATUP60D4	0	•
Narrow Under Desk	342 x 600 x 665	-	ATNP60D3	-	0	•
Desk High 600 D	430 x 600 x 725	-	ATDP60D3	ATDP60D4	0	•
Desk High 800 D	430 x 800 x 725	_	ATDP80D3	ATDP80D4	0	•



Code

ATMPCONKITS

All Atmosphere pedestals come with metal to metal fixings and metal drawers adding extra durability and strength. Atmosphere pedestals also include an in-built anti-tilt mechanism for safety.

CABLE MANAGEMENT

All Atmosphere desks are available with optional cable management which slots easily into place upon assembly.

CABLE TRAYS



The cable tray can be mounted inside or outside of a modesty panel. Available in Silver with or without a socket adaptor.

Description	Code	QS	Grp A
Crescent Conference			
Fits return of any desk	ATCTRAY12CR	0	•
Fits 2000mm wide desk	ATCTRAY16CR	0	•
Fits 2200mm wide desk	ATCTRAY18CR	0	•
Rectangular			
Fits 800mm wide desk	ATCTRAY80RE	0	•
Fits 1000mm wide desk	ATCTRAY10RE	0	•
Fits 1200mm wide desk	ATCTRAY12RE	0	•
Fits 1400mm wide desk	ATCTRAY14RE	0	•
Fits 1600mm wide desk	ATCTRAY16RE	0	•
Fits 1800mm wide desk	ATCTRAY18RE	0	•
Delta			
Fits 1200mm wide desk	ATCTRAY12DL	0	•

PORT HOLES



Easy to retrofit, incorporates an under desk, hand tightened barrel nut to fix unit in place. All power and data cables exit from the base of the unit.

Description	1	Colour	Code	QS	Grp A
Port Hole	x Power socket and 1m mains cable Power socket 3.15A individually fused with 1m mains cable to 3 pin connector	Black Grey White	ACPORTSOCKBK ACPORTSOCKGY ACPORTSOCKWH	0	•
Port Hole with USB Socket	 1 x Power socket, 1 x USB socket, 1m mains cable, 2m USB lead Power socket 3.15A individually fused with 1m mains cable to 3 pin connector and 2m USB lead. 	Black Grey White	ACPORTUSBBK ACPORTUSBGY ACPORTUSBWH	0	•
Power Hole with RJ45 Cat6 Socket	x Power socket, 1 x RJ45 Cat6 socket, 1m mains cable, 3m data lead Power socket 3.15A individually fused with 1m mains able to 3 pin connector with 3m data lead.	Black, Grey White	ACPORTRJ45BK ACPORTRJ45GY ACPORTRJ45WH	0	•

Port holes feature individual fuse and are independently certified to BS 5733.

AIRCHARGE UNITS



Description	Colour	Code	QS	Grp A
Aircharge	Aluminium/Black	ACSCABK	0	•
Aircharge	Aluminium/White	ACSCAWH	0	•
Aircharge	Nylon/Black	ACSCNBK	0	•
Aircharge	Nylon/White	ACSCNWH	0	•

- Wireless charging for smartphones and tablets.
- Fixing via 80mm cable port / aperture.
- Power plug included.

ACTIVE PEDESTAL



Pedestal with Silver Handle	W x D x H (mm)	Code	QS	Grp A
2 Drawer	400 x 600 x 580	AVMP60D2	0	•
3 Drawer	400 x 600 x 580	AVMP60D3	0	•

Full details see pages 208-210. Cushion sold separately.

ACTIVE CADDY



Caddy with Silver Handle	W x D x H (mm)	Code	QS	Grp A	
With Doors	800 x 400 x 580	AVMC80SD	0	•	
Without Doors	800 x 400 x 580	AVMC80ND	0	•	

Full details see pages 208-210. Cushion sold separately.

ACTIVE CUSHION



Pedestal Cushion	Caddy Cushion
------------------	---------------

Cushion	W x D x H (mm)	Code	Group 1	Group 2	Group 3	Group 4	Group 5+
Pedestal	400 x 600 x 30	AVMPCU60G					
Caddy	400 x 400 x 30	AVMCCU80G					

Full details see pages 208-210. For fabric options see page 254-259.



Features & Details

Atmosphere Workplace's visually striking, contemporary design is complemented by the range of configurations to create functional workspaces. Fully integrated floor to desk top cable management is also available.

- Contemporary design styling with a patterned metal leg frame cover.
- Curved wood or patterned metal modesty panel.
- Choice of configurations and coordinating pedestals.
- 25mm panel ends and worksurfaces.
- Optional cable management.
- Integrated meeting tables.



DESK SPECIFICATION

- 25mm desk top made from grade E1 melamine faced high density particle board.
- 18mm modesty panels.
- Bow fronted worksurface available.
- Round metal corner posts in Silver as standard, alternate choice available through our bespoke service. Corner posts for metal modesty panels will be colour matched to the modesty panel.

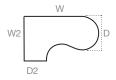
CABLE PORTS

All desks are supplied with two round, silver coloured cable ports.

CABLE MANAGEMENT

- Cable management trays and a cable riser are available to purchase separately.
- Cable trays can be mounted inside or outside of modesty panel.

DESK SHAPES



Crescent Conference (Left hand shown)

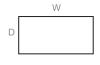


Crescent (Left hand shown)

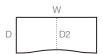
W



Delta



Rectangular



Double Wave



Double Wave Bow



Wave (Left hand shown)

Wood Finishes



BI Birch

MA Maple



WA Walnut





NN Natural Nebraska Oak



Wood finishes are heat, stain and scratch resistant when used for their intended purposes.



BE Beech



WH White



LO Light Oak GN Grey

Please add the metal and wood suffix to your code when ordering eg: ATCC20PCMLSBI

ATMOSPHERE WORKPLACE

Available with a wide choice of configurations and shapes, Atmosphere Workplace desks and workstations can be specified with a curved 18mm wood modesty panel. Alternatively, for a contrasting 'twist', a patterned metal version is available.

The optional cable management trays can be mounted inside or outside of a modesty panel.

The Atmosphere Workplace range is part of the newly reimaged Atmosphere brand. Our inhouse design team has undertaken a review of the portfolio to introduce choice to reflect the corporate interior. Alternative finish combinations are available upon request.





Curved Modesty Metal Modesty

CRESCENT CONFERENCE



Left hand shown

W x D x D2 x H (mm) Wooden Mod	Left Hand	Right Hand	QS	Grp A
2000 x 1200 x 800 x 600 x 725	ATCC20OCML	ATCC20OCMR	0	•
2200 x 1200 x 800 x 600 x 725	ATCC22OCML	ATCC22OCMR	0	•



Left hand shown

W x D x D2 x H (mm) Metal Mod	Left Hand	Right Hand	QS	Grp A
2000 x 1200 x 800 x 600 x 725	ATCC20OMML	ATCC200MMR	0	•
2200 x 1200 x 800 x 600 x 725	ATCC22OMML	ATCC22OMMR	0	•

CRESCENT



Left hand shown

W x D x D2 x H (mm) Wooden Mod	Left Hand	Right Hand	QS	Grp A
1400 x 1200 x 800 x 600 x 725	ATCR14OCML	ATCR14OCMR	0	•
1600 x 1200 x 800 x 600 x 725	ATCR16OCML	ATCR16OCMR	0	•
1800 x 1200 x 800 x 600 x 725	ATCR18OCML	ATCR18OCMR	0	•

S	
	_ `
J	

Left hand shown

W x D x D2 x H (mm) Metal Mod	Left Hand	Right Hand	QS	Grp A
1400 x 1200 x 800 x 600 x 725	ATCR14OMML	ATCR14OMMR	0	•
1600 x 1200 x 800 x 600 x 725	ATCR16OMML	ATCR16OMMR	0	•
1800 x 1200 x 800 x 600 x 725	ATCR18OMML	ATCR18OMMR	0	•

For Metal Modesty Panel options, please add the suffix code prior to the wood finish code. Silver $-\mathbf{S}$; White $-\mathbf{W}$. E.g. ATCC20PMML \mathbf{S} (then the wood finish code).

DELTA



W x W2 x D x D2 x H (mm) Wooden Mod	Curved Mod	QS	Grp A	
2076 x 1279 x 1200 x 800 x 725	ATDL12OCM	0	•	



W x W2 x D x D2 x H (mm) Metal Mod	Metal Mod	QS	Grp A	
2076 x 1279 x 1200 x 800 x 725	ATDL12OMM	0	•	



DOUBLE WAVE BOW



W x W2 x D x D2 x H (mm) Wooden Mod	Curved Mod	QS	Grp A
1600 x 875 x 800 x 725	ATWB16OCM	0	•
1800 x 875 x 800 x 725	ATWB18OCM	0	•
2000 x 875 x 800 x 725	ATWB20OCM	0	•



W x W2 x D x D2 x H (mm) Metal Mod	Metal Mod	QS	Grp A	
1600 x 875 x 800 x 725	ATWB16OMM	0	•	
1800 x 875 x 800 x 725	ATWB18OMM	0	•	
2000 x 875 x 800 x 725	ATWB20OMM	0	•	

For Metal Modesty Panel options, please add the suffix code prior to the wood finish code. Silver – \mathbf{S} ; White – \mathbf{W} . E.g. ATCC20PMML \mathbf{S} (then the wood finish code).

DOUBLE WAVE



W x W2 x D x D2 x H (mm) Wooden Mod	Curved Mod	QS	Grp A
1600 x 875 x 725 x 725	ATDW16OCM	0	•
1800 x 875 x 725 x 725	ATDW18OCM	0	•



W x W2 x D x D2 x H (mm) Metal Mod	Metal Mod	QS	Grp A
1600 x 875 x 725 x 725	ATDW16OMM	0	•
1800 x 875 x 725 x 725	ATDW18OMM	0	•





WAVE



Left hand shown

600 Deep	
1200 x 800 x 600 x 725 ATSW12OCML ATSW12OCMR o	•
1400 x 800 x 600 x 725 ATSW14OCML ATSW14OCMR O	•
1600 x 800 x 600 x 725 ATSW16OCML ATSW16OCMR O	•
800 Deep	
1200 x 1000 x 800 x 725 ATWV12OCML ATWV12OCMR o	•
1400 x 1000 x 800 x 725 ATWV140CML ATWV140CMR o	•
1600 x 1000 x 800 x 725 ATWV16OCML ATWV16OCMR o	•
1800 x 1000 x 800 x 725 ATWV18OCML ATWV18OCMR o	•

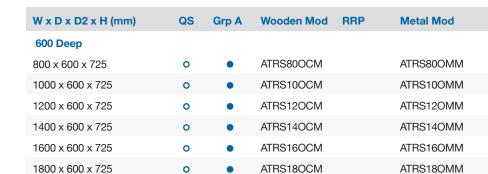


Left hand shown

W x D x D2 x H (mm) Metal Mod	Left Hand	Right Hand	QS	Grp A
600 Deep				
1200 x 800 x 600 x 725	ATSW12OMML	ATSW12OMMR	0	•
1400 x 800 x 600 x 725	ATSW14OMML	ATSW14OMMR	0	•
1600 x 800 x 600 x 725	ATSW16OMML	ATSW16OMMR	0	•
800 Deep				
1200 x 1000 x 800 x 725	ATWV12OMML	ATWV12OMMR	0	•
1400 x 1000 x 800 x 725	ATWV14OMML	ATWV14OMMR	0	•
1600 x 1000 x 800 x 725	ATWV16OMML	ATWV16OMMR	0	•
1800 x 1000 x 800 x 725	ATWV18OMML	ATWV18OMMR	0	•

RECTANGULAR







800 Deep

800 x 800 x 725	0	•	ATRE80OCM	ATRE80OMM
1000 x 800 x 725	0	•	ATRE100CM	ATRE10OMM
1200 x 800 x 725	0	•	ATRE12OCM	ATRE12OMM
1400 x 800 x 725	0	•	ATRE140CM	ATRE14OMM
1600 x 800 x 725	0	•	ATRE160CM	ATRE16OMM
1800 x 800 x 725	0	•	ATRE18OCM	ATRE18OMM



PEDESTALS







Mobile 3 Drawer



Under Desk 3 Drawer



Under Desk 4 Drawer



Narrow Under Desk, 3 Drawer



Desk High 3 Drawer



Desk High 4 Drawer

Pedestal	W x D x H (mm)	2 Drawer	3 Drawer	4 Drawer	QS	Grp A
Mobile	430 x 600 x 545	ATMP60D2	ATMP60D3	- .	0	•
Under Desk	430 x 600 x 665	-	ATUP60D3	ATUP60D4	0	•
Narrow Under Desk	342 x 600 x 665	-	ATNP60D3	-	0	•
Desk High 600 D	430 x 600 x 725	-	ATDP60D3	ATDP60D4	0	•
Desk High 800 D	430 x 800 x 725	_	ATDP80D3	ATDP80D4	0	•

Mobile Conversion Kit	Description	Code	QS	Grp A
Mobile Conversion Kit	Converts desk high pedestal to mobile	ATMPCONKITS	0	•



All Atmosphere pedestals come with metal to metal fixings and metal drawers adding extra durability and strength. Atmosphere pedestals also include an in-built anti-tilt mechanism for safety.

CABLE MANAGEMENT

All Atmosphere desks are available with optional cable management which slots easily into place upon assembly.

CABLE TRAYS



The cable tray can be mounted inside or outside of a modesty panel. Available in Silver with or without a socket adaptor.

Description	Code	QS	Grp A
Crescent Conference			
Fits return of any desk	ATCTRAY12CR	0	•
Fits 2000mm wide desk	ATCTRAY16CR	0	•
Fits 2200mm wide desk	ATCTRAY18CR	0	•
Rectangular			
Fits 800mm wide desk	ATCTRAY80RE	0	•
Fits 1000mm wide desk	ATCTRAY10RE	0	•
Fits 1200mm wide desk	ATCTRAY12RE	0	•
Fits 1400mm wide desk	ATCTRAY14RE	0	•
Fits 1600mm wide desk	ATCTRAY16RE	0	•
Fits 1800mm wide desk	ATCTRAY18RE	0	•
Delta			
Fits 1200mm wide desk	ATCTRAY12DL	0	•

PORT HOLES



Easy to retrofit, incorporates an under desk, hand tightened barrel nut to fix unit in place. All power and data cables exit from the base of the unit.

Description	ı	Colour	Code	QS	Grp A
Port Hole	 1 x Power socket and 1m mains cable Power socket 3.15A individually fused with 1m mains cable to 3 pin connector 	Black Grey White	ACPORTSOCKBK ACPORTSOCKGY ACPORTSOCKWH	0	•
Port Hole with USB Socket	 1 x Power socket, 1 x USB socket, 1m mains cable, 2m USB lead Power socket 3.15A individually fused with 1m mains cable to 3 pin connector and 2m USB lead. 	Black Grey White	ACPORTUSBBK ACPORTUSBGY ACPORTUSBWH	0	•
Power Hole with RJ45 Cat6 Socket	x Power socket, 1 x RJ45 Cat6 socket, 1m mains cable, 3m data lead Power socket 3.15A individually fused with 1m mains able to 3 pin connector with 3m data lead.	Black, Grey White	ACPORTRJ45BK ACPORTRJ45GY ACPORTRJ45WH	0	•

Port holes feature individual fuse and are independently certified to BS 5733.

AIRCHARGE UNITS



Description	Colour	Code	QS	Grp A
Aircharge	Aluminium/Black	ACSCABK	0	•
Aircharge	Aluminium/White	ACSCAWH	0	•
Aircharge	Nylon/Black	ACSCNBK	0	•
Aircharge	Nylon/White	ACSCNWH	0	•

- Wireless charging for smartphones and tablets.
- Fixing via 80mm cable port / aperture.
- Power plug included.

ACTIVE PEDESTAL



Pedestal with Silver Handle	W x D x H (mm)	Code	QS	Grp A
2 Drawer	400 x 600 x 580	AVMP60D2	0	•
3 Drawer	400 x 600 x 580	AVMP60D3	0	•

Full details see pages 208-210. Cushion sold separately.

ACTIVE CADDY



Caddy with Silver Handle	W x D x H (mm)	Code	QS	Grp A
With Doors	800 x 400 x 580	AVMC80SD	0	•
Without Doors	800 x 400 x 580	AVMC80ND	0	•

Full details see pages 208-210. Cushion sold separately.

ACTIVE CUSHION



Pedestal Cushion Caddy Cushion

Cushion	W x D x H (mm)	Code	Group 1	Group 2	Group 3	Group 4	Group 5+
Pedestal	400 x 600 x 30	AVMPCU60G					
Caddy	400 x 400 x 30	AVMCCU80G					

Full details see pages 208-210. For fabric options see page 254-259.



Features & Details

The practical 'work horse', Satellite Cantilever offers a comprehensive range of options to create group workstations or standalone desks as well as optional meeting points. With a choice of finishes to complement workspace interiors, Satellite's robust frame is complemented by 25mm worksurfaces.

- The Workplace Workhorse practical and robust.
- Flexibility and Choice wide range of sizes, configurations and styles to create custom-design spaces.
- Cable management available.
- Sturdy design.
- 25mm worksurfaces.

Standalone Desking

SPECIFICATION

- 25mm top made from grade E1 melamine faced high density particle board.
- A straight wooden modesty panel (2 panels with a crescent desk) as standard.
- Height levelling feet are supplied.
- A metal corner leg for stability, crescent desk only.

CABLE PORTS

All desks are fitted with two grey rectangular cable ports (white desktops have white cable ports).

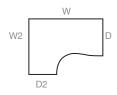
MEETING POINT SPECIFICATION

- 25mm desk top.
- Round leas.

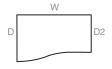
PEDESTAL SPECIFICATION

- 25mm top with an 18mm unit and drawer fronts.
- 25kg drawer runners.
- Narrow pedestal available, 18mm complete unit.
- Integral central locking, 2 keys are supplied.
- Silver bow handles.
- Height levelling feet / castors are supplied.

DESK SHAPES



Crescent (Left hand shown)



Wave (Left hand shown)



Rectangular

QUICK SHIP

Wood Finishes



BI Birch











WA Walnut BK Black



BE Beech







WH White



LO Light Oak

Metal Finishes



GROUP A

Wood Finishes





NN Natural NN Grey Nebraska Oak Nebraska Oak

Metal Finishes



Wood finishes are heat, stain and scratch resistant when used for their intended purposes.

Please add the metal and wood suffix to your code when ordering eg: STCR16CLSBI





CRESCENT DESK



W x W2 x D x D2 x H (mm)	Left Hand	Right Hand	QS Grp A
1400 x 1200 x 800 x 600 x 725	STCR14CL	STCR14CR	• •
1600 x 1200 x 800 x 600 x 725	STCR16CL	STCR16CR	• •
1800 x 1200 x 800 x 600 x 725	STCR18CL	STCR18CR	• •

Satellite crescent desks have a metal corner leg for stability, and straight wooden modesty panels.

RECTANGULAR DESK



600 deep rectangular desk must be secured to either a crescent desk or desk high pedestal.

W x D x H (mm)	Code	QS	Grp A
600 Deep			
800 x 600 x 725	STRS80C	•	•
800 Deep			
800 x 800 x 725	STRE80C	•	•
1000 x 800 x 725	STRE10C	•	•
1200 x 800 x 725	STRE12C	•	•
1400 x 800 x 725	STRE14C	•	•
1600 x 800 x 725	STRE16C	•	•
1800 x 800 x 725	STRE18C	•	•





WAVE DESK



Left hand shown

W x D x D2 x H (mm)	Left Hand	Right Hand	QS	Grp A
1200 x 1000 x 800 x 725	STWV12CL	STWV12CR	•	•
1400 x 1000 x 800 x 725	STWV14CL	STWV14CR	•	•
1600 x 1000 x 800 x 725	STWV16CL	STWV16CR	•	•

CABLE MANAGEMENT



Wire Mesh Cable Tray



Cable Trunking



Vertical Cable Manager

Cable Option	Description	Colour	Code	QS	Grp A
Wire Mesh Cable Tray	Wire mesh cable tray suitable for 1400mm desk. Additional sizes available, see page 98 for more details. 5 Year Guarantee.	Chrome	ACMESH14	•	•
Vertical Cable Manager	$35 \times 65 \times 800$ mm (easily manually shortened) with two cable compartments. Mounting options - wire mesh cable tray or desktop. 5 Year Guarantee.	Black, Silver & White	ACCVSPINE	0	•
Cable Trunking	Plastic cable trunking to neatly conceal wires. 2 x 2.5 metre lengths included. Self adhesive to secure to surfaces.	-	ACCTRUNK	•	•





PEDESTALS

Personal storage solutions for the working office.







Fixed 2 Drawer



Fixed 3 Drawer



Mobile 2 Drawer



Mobile 3 Drawer



Desk High 3 Drawer 600 D




Desk High 4 Drawer 600 D



Desk High 3 Drawer 800 D

Pedestal	W x D x H (mm)	2 Drawer	3 Drawer	4 Drawer	QS	Grp A
Narrow Under Desk	310 x 555 x 680	-	STNP60D3	-	•	•
Fixed	400 x 585 x 452	STFP58D2	STFP58D3	-	•	•
Mobile	400 x 600 x 542	STMP60D2	STMP60D3	_	•	•
Desk High, 600 Deep	400 x 600 x 725	-	STDP60D3	STDP60D4	•	•
Desk High, 800 Deep	400 x 800 x 725	_	STDP80D3	STDP80D4	•	•

Note: Pedestals are supplied with Bow Handles as standard. Alternative handle designs are available. All pedestals are supplied empty - for internal accessories see page 127. Desk high pedestals will also fit under Satellite desks when the feet are removed.





MEETING POINTS

These stylish meeting points create additional workspace for impromptu meetings and collaborative working.

Other finishes are available on a longer lead time.

ARC



W x D x H (mm)	Description	Fits to Cantilever	QS	Grp A
1200 x 600 x 725	Fits 2 x 600mm desk	STMA12C	•	•
1600 x 800 x 725	Fits 2 x 800mm desk	STMA16C	•	•

Quick ship finishes available.











SQUARE





Quick ship finishes available.





BE Beech LO Light Oak



SHELL



W x D x D2 x H (mm)	Description	Fits to Cantilever	QS	Grp A
1200 x 1200 x 800 x 725	Fits 1 x 800mm desk	STMS12C	•	•

Quick ship finishes available.







BE Beech MA Maple LO Light Oak









ACTIVE PEDESTAL



2	Drawer	3	Drawer

Pedestal with Silver Handle	W x D x H (mm)	Code	QS	Grp A
2 Drawer	400 x 600 x 580	AVMP60D2	0	•
3 Drawer	400 x 600 x 580	AVMP60D3	0	•

Full details see pages 208-210. Cushion sold separately.

ACTIVE CADDY



Caddy with Silver Handle	W x D x H (mm)	Code	QS	Grp A
With Doors	800 x 400 x 580	AVMC80SD	0	•
Without Doors	800 x 400 x 580	AVMC80ND	0	•

Full details see pages 208-210. Cushion sold separately.

CADDY CUSHION





Pedestal Cushion Caddy Cushion

Cushion	W x D x H (mm)	Code	Group 1	Group 2	Group 3	Group 4	Group 5+
Pedestal	400 x 600 x 30	AVMPCU60G					
Caddy	400 x 400 x 30	AVMCCU80G					

Full details see pages 208-210. For fabric options see page 254-259.



Features & Details

Ideal for a more traditional look, Satellite Panel incorporates a range of features for modern office environments. The panel end design offers a sleek, clean appearance and includes practical cable management options.

- The Workplace Workhorse practical and robust.
- Flexibility and Choice wide range of sizes, configurations and styles to create custom-design spaces.
- Cable management available.
- Sturdy design.
- 25mm worksurfaces.

SPECIFICATION

- 25mm top made from grade E1 melamine faced high density particle board.
- A straight wooden modesty panel (2 panels with a crescent desk) as standard.
- Height levelling feet are supplied.
- A metal corner leg for stability, crescent desk only.

PEDESTAL SPECIFICATION

- 25mm top with an 18mm unit and drawer fronts.
- 25kg drawer runners.
- Narrow pedestal available, 18mm complete unit.
- Integral central locking, 2 keys are supplied.



- Silver bow handles.
- Height levelling feet / castors are supplied.

CABLE PORTS

All desks are fitted with two grey rectangular cable ports (white desktops have white cable ports).

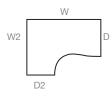
MEETING POINT SPECIFICATION

- 25mm desk top.
- Round legs.

FRAME OPTIONS

Panel.

DESK SHAPES



Crescent (Left hand shown)



Wave (Left hand shown)



Rectangular

QUICK SHIP

Wood Finishes



BI Birch













BE Beech

WH White LO Light Oak

Metal Finishes



GROUP A

Wood Finishes





NN Natural NN Grey Nebraska Oak Nebraska Oak

Metal Finishes



Wood finishes are heat, stain and scratch resistant when used for their intended purposes.

Please add the metal and wood suffix to your code when ordering eg: STCR16CLSBI





CRESCENT DESK



W x W2 x D x D2 x H (mm)	Left Hand	Right Hand	QS	Grp A
1400 x 1200 x 800 x 600 x 725	STCR14PL	STCR14PR	•	•
1600 x 1200 x 800 x 600 x 725	STCR16PL	STCR16PR	•	•
1800 x 1200 x 800 x 600 x 725	STCR18PL	STCR18PR	•	•

Satellite crescent desks have a metal corner leg for stability, and straight wooden modesty panels.

RECTANGULAR DESK



600 deep rectangular desk must be secured to either a crescent desk or desk high pedestal.

W x D x H (mm)	Code	QS Grp A
600 Deep		
800 x 600 x 725	STRS80P	• •
800 Deep		
800 x 800 x 725	STRE80P	• •
1000 x 800 x 725	STRE10P	• •
1200 x 800 x 725	STRE12P	• •
1400 x 800 x 725	STRE14P	• •
1600 x 800 x 725	STRE16P	• •
1800 x 800 x 725	STRE18P	• •







Left hand shown

W x D x D2 x H (mm)	Left Hand	Right Hand	QS	Grp A
1200 x 1000 x 800 x 725	STWV12PL	STWV12PR	•	•
1400 x 1000 x 800 x 725	STWV14PL	STWV14PR	•	•
1600 x 1000 x 800 x 725	STWV16PL	STWV16PR	•	•

CABLE MANAGEMENT



Wire Mesh Cable Tray



Cable Trunking



Vertical Cable Manager

Cable Option	Description	Colour	Code	QS	Grp A
Wire Mesh Cable Tray	Wire mesh cable tray suitable for 1400mm desk. Additional sizes available, see page 98 for more details. 5 Year Guarantee.	Chrome	ACMESH14	•	•
Vertical Cable Manager	$35 \times 65 \times 800$ mm (easily manually shortened) with two cable compartments. Mounting options - wire mesh cable tray or desktop. 5 Year Guarantee.	Black, Grey & White	ACCVSPINE	0	•
Cable Trunking	Plastic cable trunking to neatly conceal wires. 2 x 2.5 metre lengths included. Self adhesive to secure to surfaces.	-	ACCTRUNK	•	•







PEDESTALS

Personal storage solutions for the working office.

















Narrow Under Desk

Fixed 2 Drawer

Fixed 3 Drawer

Mobile 2 Drawer

Mobile 3 Drawer


Desk High 3 Drawer 600 D

Desk High 4 Drawer 600 D

Desk High 3 Drawer 800 D

Pedestal	W x D x H (mm)	2 Drawer	3 Drawer	4 Drawer	QS	Grp A
Narrow Under Desk	310 x 555 x 680	-	STNP60D3		•	•
Fixed	400 x 585 x 452	STFP58D2	STFP58D3	-	•	•
Mobile	400 x 600 x 542	STMP60D2	STMP60D3	-	•	•
Desk High, 600 Deep	400 x 600 x 725	-	STDP60D3	STDP60D4	•	•
Desk High, 800 Deep	400 x 800 x 725	-	STDP80D3	STDP80D4	•	•

Note: Pedestals are supplied with Bow Handles as standard. Alternative handle designs are available. All pedestals are supplied empty - for internal accessories see page 127. Desk high pedestals will also fit under Satellite desks when the feet are removed.



O Not Available

MEETING POINTS

These stylish meeting points create additional workspace for impromptu meetings and collaborative working.

Other finishes are available on a longer lead time.





W x D x H (mm)	Description	Fits to Panel	QS	Grp A
1200 x 600 x 725	Fits 2 x 600mm desk	STMA12P	•	•
1600 x 800 x 725	Fits 2 x 800mm desk	STMA16P	•	•

Quick ship finishes available.







BE Beech MA Maple LO Light Oak



SQUARE



W x D x H (mm)	Description	Fits to Panel	QS	Grp A
900 v 900 v 705	Fito 1 v 900mm dook	CTCMOODDI		

Quick ship finishes available.





BE Beech LO Light Oak



SHELL



W x D x D2 x H (mm)	Description	Fits to Panel	QS	Grp A
1200 x 1200 x 800 x 725	Fits 1 x 800mm desk	STMS12P	•	•

Quick ship finishes available.







BE Beech MA Maple LO Light Oak









ACTIVE PEDESTAL



Pedestal with Silver Handle	W x D x H (mm)	Code	QS	Grp A
2 Drawer	400 x 600 x 580	AVMP60D2	0	•
3 Drawer	400 x 600 x 580	AVMP60D3	0	•

Full details see pages 208-210. Cushion sold separately.

ACTIVE CADDY



Caddy with Silver Handle	W x D x H (mm)	Code	QS	Grp A
With Doors	800 x 400 x 580	AVMC80SD	0	•
Without Doors	800 x 400 x 580	AVMC80ND	0	•

Full details see pages 208-210. Cushion sold separately.

CADDY CUSHION





Pedestal Cushion Caddy Cushion

Cushion	W x D x H (mm)	Code	Group 1	Group 2	Group 3	Group 4	Group 5+
Pedestal	400 x 600 x 30	AVMPCU60G					
Caddy	400 x 400 x 30	AVMCCU80G					

Full details see pages 208-210. For fabric options see page 254-259.



Features & Details

- A design 'classic'.
- Space efficiency with practical, lockable storage.
- Robust and durable with full metal underframe.
- Choice of colour and storage configurations.
- 18mm worksurfaces.

DESK SHAPES



Single Pedestal Desk (Left hand shown)



Double Pedestal Desk



SPECIFICATION

- 18mm top made from grade E1 melamine faced high density particle board.
- All desks have the option of single pedestal with left or right hand positioning or double pedestals.
- Pedestals have recessed handles.
- Height levelling feet are supplied.
- Full metal underframe for additional strength.
- A straight wooden modesty panel as standard.

FRAME

All desks feature 4 metal legs.

PEDESTAL SPECIFICATION

- 25kg, full length metal drawer runners.
- Integral central locking, 2 keys supplied.



QUICK SHIP

Metal & Wood Finishes



G Grey / BE Beech



G Grey / WH White



B Brown / LO Light Oak

GROUP A

The finishes listed left are also available on a longer lead time if required.

Wood finishes are heat, stain and scratch resistant when used for their intended purposes.

Please add the metal and wood suffix to your code when ordering eg: GARE12SPD2**GBE**





SINGLE PEDESTAL DESK

2 DRAWER



W x D x H (mm)	Code	QS Grp A
1200 x 745 x 720	GARE12SPD2	• •
1500 x 745 x 720	GARE15SPD2	• •
1800 x 745 x 720	GARE18SPD2	• •

White 1800mm desks not available on Quick Ship.

3 DRAWER



W x D x H (mm)	Code	QS Grp A
1200 x 745 x 720	GARE12SPD3	• •
1500 x 745 x 720	GARE15SPD3	• •
1800 x 745 x 720	GARE18SPD3	• •

White 1800mm desks not available on Quick Ship.

DOUBLE PEDESTAL DESK

2 & 3 DRAWER



W x D x H (mm)	Code	QS	Grp A
1500 x 745 x 720	GARE15DP	•	•
1800 x 745 x 720	GARE18DP	•	•


White 1800mm desks not available on Quick Ship.



A COMMITMENT TO SERVICE

Dedicated Customer Service

The values of Integrity, Commitment, Development, Accountability and Teamwork underpin the culture and aspirations of the Company. We strive to design and develop an extensive portfolio of quality products which combine aesthetics and practicality to offer Best Value solutions. The ongoing monitoring of every aspect of the business ensures we are able to implement continuous improvements to maintain our determined commitment to customer service.





Inhouse Delivery Fleet

We operate and manage our own delivery fleet and are targeted for accurate, on time order fulfillment. Rapid turnaround is guaranteed by our weekly scheduled deliveries and, on many items, we also offer a 'Quick Ship' service. Standard deliveries are free of charge with next day delivery on stocked items or customer collection (with 24 hours' notice) also available.

- Quick Ship: Products delivered within 5 working days from your order deadline date.
- Group A: Products subject to a longer lead time (typically 3 weeks).



Extensive Stock Holding

Our 200,000 square feet manufacturing base includes an extensive warehousing facility. We hold stock of an estimated 50,000 items including raw materials and finished goods.

This substantial financial investment provides a further demonstration of our determined commitment to the highest levels of customer service.



INHOUSE EXPERTISE

Bespoke Design

Unlike many manufacturers, we are able to develop customised solutions to match each client's precise requirements. With its own production unit and dedicated team, our Bespoke department can design and manufacture products from original 'sketches' or develop existing range items to customised specifications.

Your dedicated account manager, together with a member of the Bespoke team, will work with you to develop a solution to match your requirement and budget.





Planning & Design

ing me me me


Our highly experienced designers are available to offer expert space planning and design services. Working from simple sketches or architect plans, we can recommend product choice, configurations and finishes to match desired outcomes and available budget.

We are able to advise regarding effective space utilisation and also work collaboratively to consider lighting, team requirements, storage as well as existing building services and future reconfigurations of any environments.

CGI Expertise

We have an extensive library of product images together with a portfolio of 3D CAD files. Customers can download files from our web site or upon request.

The wide choice of CGI, photo-realistic room scenes can help visualise proposed interiors, colours, and designs.



Sales & Customer Support

We know relationships are important. Our nationwide sales team offers 'face to face' meetings to provide expert support, advice and guidance as well as facilitating access to our extensive inhouse services including customised marketing materials, product samples and collaborative events.

Each and every order is carefully monitored and tracked by our customer services team. Fully trained advisors provide a dedicated point of contact to manage queries and requests as well as full after-sales support.

A COMMITMENT TO QUALITY

Continuous investment in facilities and training, coupled with a dedicated workforce and strong supplier relationships, ensures the quality, consistency and reliability our customers expect. The management and measurement of our internal processes and procedures drives our quest for development and improvement and, therefore, ongoing customer satisfaction.

We have an established reputation for the supply of robust, quality products. We design and manufacture to comply with relevant British and international standards – covering dimensions; ergonomics; strength & stability; moving parts; fire regulations; and electrical systems. The inherent strength and durability means that our products will withstand the rigours of daily 'wear and tear' thus extending the lifecycle. Our furniture includes a 7-year guarantee (unless specified).

Copies of our credentials and certifications are available at leeandplumpton.co.uk



Quality Management System BS EN ISO 9001



Environmental Management System BS EN ISO 14001



Occupational Health And Safety Management System OHSAS 45001 (OH&S)



Commercial Interiors U.K. (CIUK)



Commercial Furniture Advisory Service (CFAS)



Members Of Furniture Industry Research Association (FIRA)



RESPONSIBLE MANUFACTURING

As a major manufacturer, we recognise our responsibility to consider all areas of our business in terms of environmental impact. From management, administration and product design through to facilities management and logistics together with manufacturing processes and procedures, we strive to introduce positive changes to protect the planet.

Our efforts embrace the full spectrum of business activities including reductions in carbon emissions through to waste prevention, recycling initiatives, transportation, investment in solar power and procurement practices. Sustainability and circularity principles are embedded within our product design and development processes. We are committed to minimising our carbon impact and working towards a greener future.

Environmental Management

We measure and assess our efforts through our integrated Environmental Management System. Registered to ISO 14001: 2015, our system incorporates clear objectives which are monitored and measured through a documented programme with regular reviews for continuous improvement.



Chain of Custody

Our Chain of Custody certification (COC) with the Forest Stewardship Council® (FSC®) represents the unbroken path that certificated products take, from the sustainably managed forests of origin, to the consumer.



Sustainability

Created in 2006, the Furniture Industry Sustainability Programme (FISP) has become established as the furniture industry forum on all environmental and sustainability issues. These considerations relate to all aspects of the industry's business, from purchasing and procurement through to end of product life, including social, ethical and employment concerns as well as waste, energy and emissions.

We have achieved full membership of FISP and this enables us to focus on reducing our social and environmental impact. We have been proud members of the Furniture Industry Sustainability Programme (FISP) since 2007. Membership is subject to regular independent re-audits to monitor our continuing commitment.



Energy Management

Our energy management strategy includes a number of practices to minimise usage throughout all areas of the business. In addition, in the last year our solar panels have generated over 160,000 Kwh of electricity. Nearly half of the output is returned to the National Grid – sufficient to power 26 three/four bedroom homes for a year.



Bunns Bank | Attleborough Norfolk | NR17 1QD T: 01953 453830 | E: sales@leeandplumpton.co.uk

leeandplumpton.co.uk



October 2022_v1.1

E&OE October 2022

Images featured within this brochure are for illustrative purposes and appearances may vary from those shown. Due to our ongoing initiatives, Lee & Plumpton Ltd. reserve the right to change, modify or delete products at any time without notification.

